

PORTLAND, OREGON

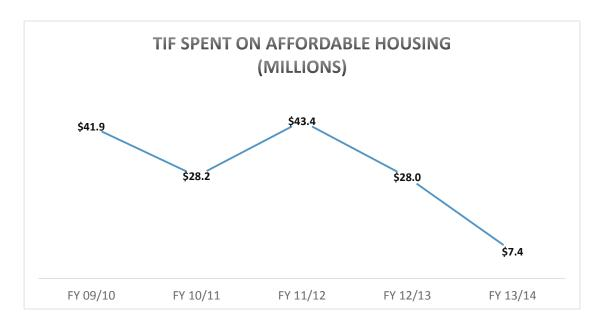
PORTLAND HOUSING BUREAU

Dan Saltzman, Commissioner

Traci Manning, Director 421 SW 6th Avenue, Suite 500 Portland OR 97204 (503) 823-2375 Fax (503) 823-2387 www.portlandoregon.gov/PHB

FY 2013 -2014 TIF Set Aside Spending Report

As many Urban Renewal Areas reach their expiration, Tax Increment Financing Affordable Housing Set Aside Funds have decreased as a resource for affordable housing development and preservation in Portland. Last year's expenditures at \$7.4 million were the lowest since the creation of PHB and was a quarter of the average spending over the previous four years. Despite decreased availability of funds, PHB was still able to make significant investments in very-low income and low-income housing at a time when Portland is experiencing a growing low-income population, increasing rents and low vacancy rates. TIF Set Aside expenditures are expected to increase slightly next year as some larger rental projects close financing. However, expenditure levels will likely remain below average due to overall declining TIF resources.



Fiscal Year	0-30% MFI	31-60% MFI	61-100% MFI	Community Facility	Pre-Dev/ Property Mgmt	Total
2010/11	\$7,332,287	\$13,692,731	\$2,316,348	\$4,862,735	\$23,377	\$28,227,478
2011/12	\$18,515,357	\$13,981,408	\$5,433,252	\$5,374,997	\$104,557	\$43,409,571
2012/13	\$8,815,830	\$14,032,220	\$1,276,331	\$3,142,568	\$737,745	\$28,004,694
2013/14	\$2,950,301	\$3,348,033	\$975,350	\$0	\$161,885	\$7,435,569
Total	\$37,613,776	\$45,054,391	\$10,001,281	\$13,380,300	\$1,027,565	\$107,077,312
Percentage of						
Total	35.1%	42.1%	9.3%	12.5%	1.0%	

This year's largest expenditures were in the South Park Blocks and Interstate Corridor Urban Renewal Areas. In South Park Blocks, PHB closed out its 11x13 preservation campaign by financing 305 rental units that were at risk of conversion to the private market. Interstate saw continued investment in new homebuyer and home repair programs, as well as final expenditures for Beech Street, a joint project with Lifeworks NW and Home Forward. Other notable investments were in the Gateway Glisan rental development and final expenditures on the Gray's Landing rental development in the North Macadam URA.

FY 2012-13 Tax Increment Financing Spending and Units Financed by MFI

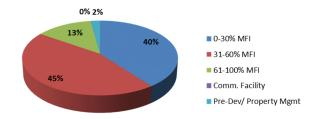
							Community	Pre-Dev/	
URA	0-30% MFI	Units	31-60% MFI	Units	61-100% MFI	Units	Facility	Property Mgmt	Total
CES	\$0	0	\$0	0	\$0	0	\$0	\$0 [']	\$ 0
DTWF	\$0	0	\$0	0	\$0	0	\$0	\$0	\$0
Education	\$0	0	\$0	0	\$0	0	\$0	\$50,928	\$50,928
Gateway	\$45,141	4	\$781,025	71	\$23,352	2	\$0	\$0	\$849,517
ICURA	\$584,642	72	\$619,811	57	\$606,680	57	\$0	\$40,698	\$1,851,830
Lents	\$176,617	54	\$374,016	36	\$345,319	21	\$0	\$0	\$895,952
NMAC	\$166,525	42	\$662,134	167	\$0	0	\$0	\$0 ["]	\$828,659
ОСС	\$5,284	1	\$243,085	46	\$0	0	\$0	\$23,214	\$271,583
RD	\$17,092	2	\$667,963	130	\$0	0	\$0	\$21,491	\$706,546
SPB	\$1,955,000	305	\$0	0	\$0	0	\$0	\$25,554	\$1,980,554
	\$2,950,301	480	\$3,348,033	507	\$975,350	80	\$0	\$161,885	\$7,435,569

Funding for rental projects was split between units for very-low-income households earning less than 30% MFI and units for those earning less than 60% MFI. A significant portion of home repair funds in the Instate and Lents URAs was used by homeowners earning less than 30% MFI. Completing spending on the 11x13 campaign accounted for the majority of 30% MFI spending.

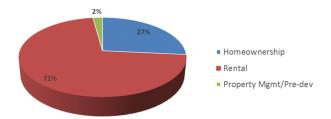
Two urban renewal areas, Central Eastside and Downtown Waterfront reported no spending toward housing projects. Both of these URAs had funds included in PHB's recent Notice of Funds Availability and will likely each be able to finance one final project before total expiration of their resources.

Almost three quarters of total expenditures was directed to rental housing, keeping in line with previous year's trends and Set Aside policy. Unlike previous years, PHB had no expenditures toward community facilities due to completion of the Bud Clark Commons and Blanchet House projects in FY 2012/13.

FY 13-14 TIF Expenditures



FY 13/14 TIF Spending by Type



Units Receiving Investment in FY 2013-2014

Over the past year PHB invested TIF Set Aside funds in creating or preserving 333 units, more than half of which were units for new home buyers or existing owners receiving repair assistance. Close to a third of the total units were located in URAs in the Central City, with the balance of units in the Interstate Corridor and Lents URAs.

New Units Financed in FY 2013-14

Project Name	Housing Type	Units	Project Type	URA
Erickson Fritz	Rental	62	New Construction	River District
Miracle's Central	Rental	47	New Construction	OCC
Homeownership	Owner	35	New Buyer	Interstate/Lents
Home Repair	Owner	189	Repair	Interstate/Lents
Total		333		