## The Portland Building Reconstruction



Council
July 27, 2016



## Progressive Design-Build-Relocate Procurement Process

- Authorization of Progressive Design Build Relocate January 20, 2016
- Public Outreach Meeting at OAME February 12, 2016
- RFP Release April 1, 2016

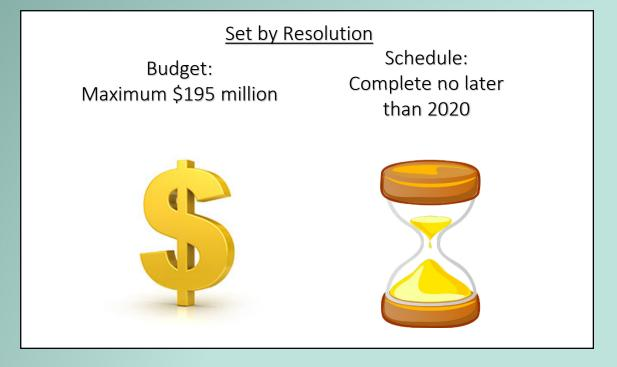
Due – May 13, 2016

- Proposals Received -
  - Anderson Construction
  - Howard S. Wright
  - JE Dunn
- Team Selected –





# Why did we choose Progressive Design-Build-Relocate?

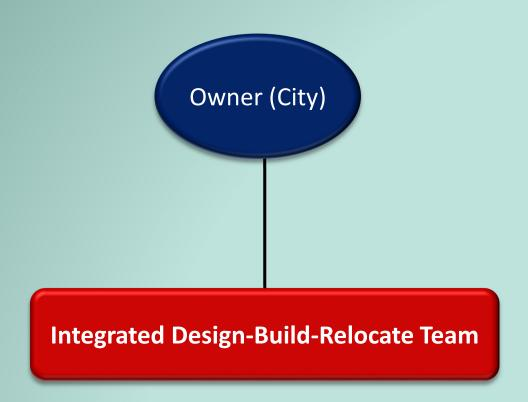


#### **Being Determined**

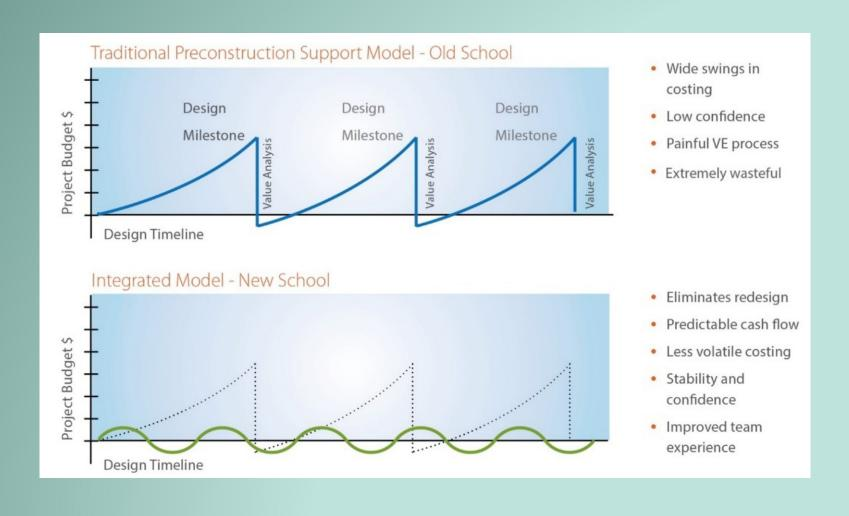
Scope:

Minimum
Requirements Goals Aspirations

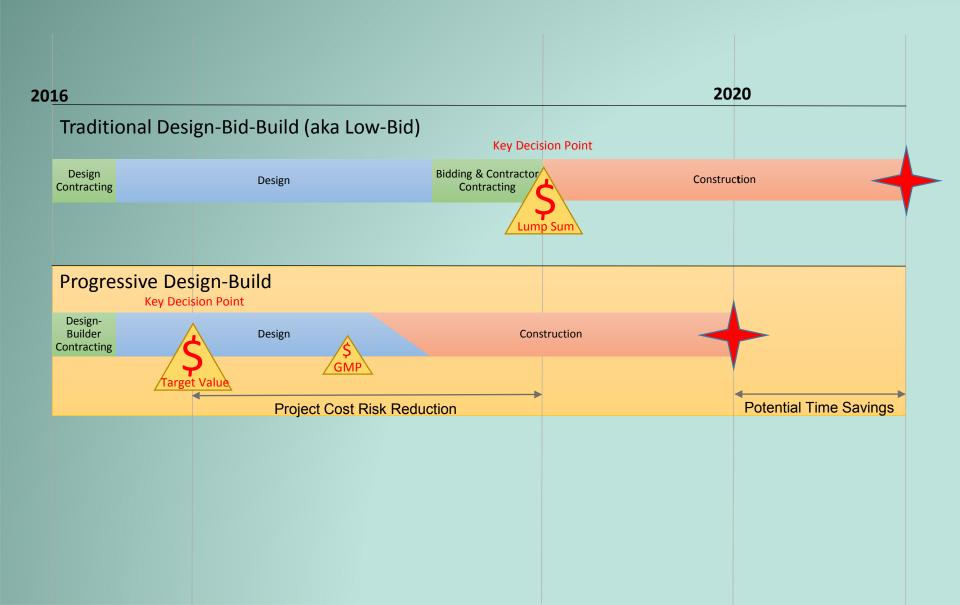
# Why did we choose Progressive Design-Build-Relocate?



# Why did we choose Progressive Design-Build-Relocate?

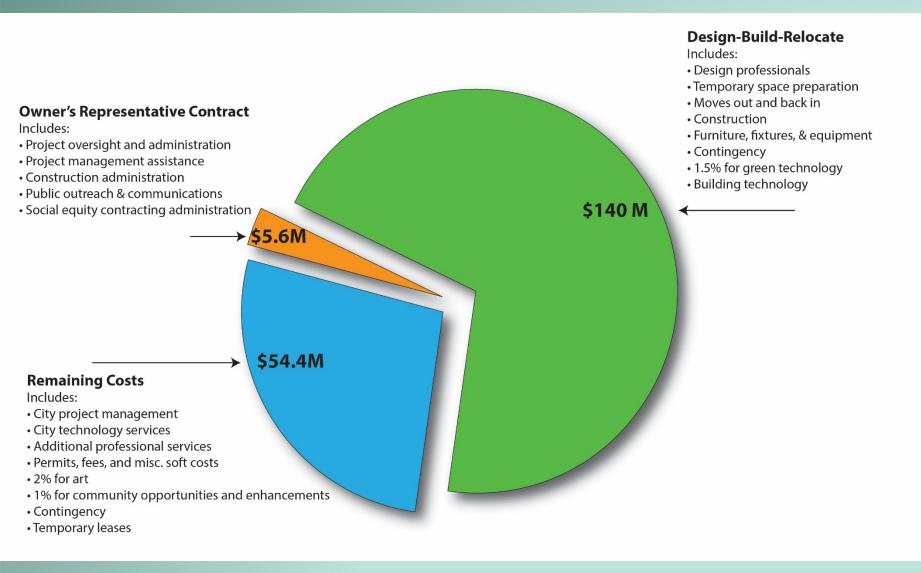


## Cost Certainty Sooner



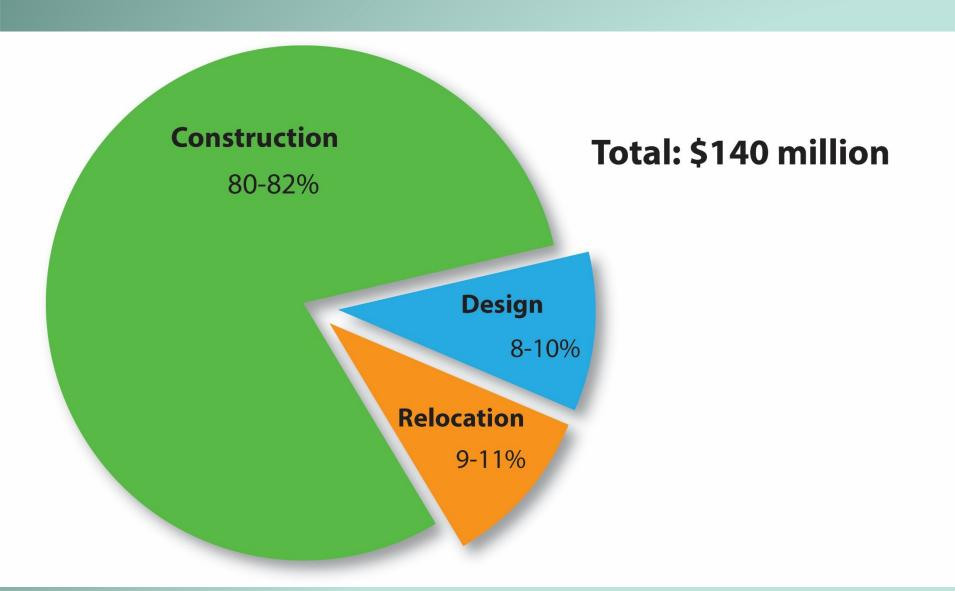
## Project Allocation

\$195 Million Total Project Cost



## Progressive Design-Build-Relocate

**Projected Cost Allocation** 



## **Project Expectations**

- Eliminate water intrusion
- Meet equity goals
- Meet sustainability goals
- Relocation/temporary moves to support project
- Technology improvements
- Upgrade accessibility
- Upgrade/replace building systems
- Upgrade seismic
- Workplace improvements

## HSW/DLR





#### **EDITH GREEN-WENDELL WYATT**

- Collaborative Project Delivery
- Nationally recognized for delivery method
- Reduced schedule by 10 months
- Analysis determined full move-out approach
- Integrated team managed 26 Agency moves both outbound and inbound
- Socio-economic goals exceeded: Goal 11%, Achieved 20%

#### HENRY M. JACKSON FEDERAL BUILDING

- Design/build partnership with DLR
- Retrofit of building mechanical systems & structural upgrade
- Replaced tower glazing systems
- Phased retrofit of 36-story high-rise
- Project completed while occupied

### MWESB Equity & Inclusion

### PTE Services Design Phase

Certification	Goal %	
MBE	8%	
WBE	8%	
ESB	4%	
Total Goal	20%	
HSW Commitment	21%	

### Construction Services Phase

Certification	Goal %	
MBE	12%	
WBE	5%	
ESB	5%	
Total Goal	22%	
HSW Commitment	25%	

### PTE Phase 1 Effort to Date (7/27/16)

Description	MBE#	WBE#	ESB#
RFI	17	15	7
Responses	4	10	4
Interviews	4	10	4
Selected Ph. 1	3	7	1
Future Work	TBD	TBD	TBD

#### **Construction Inclusion Strategies**

Early & frequent community outreach

MWESB availability & capacity analysis

MEP – embed equity trade partners

Tailored solicitation to maximize

MWESB inclusion

On the job mentoring and coaching

## Equity Workforce/Training

#### **Workforce Goals**

20% Apprentice

22 % Minority Apprentice

9 % Female Apprentice

22 % Minority Journey Worker

6 % Female Journey Worker

#### **Workforce Engagement Strategies**

Early engagement with pre-apprentice and apprentice programs

Monthly monitoring & adjusting

Full engagement in project school based enrichment efforts