working for clean rivers





NICK FISH, COMMISSIONER MICHAEL JORDAN, DIRECTOR

SEWER AND
STORMWATER RATES
FY 2016-17
May 19, 2016

Senior Business Operations Manager
Bureau of Environmental Services

Proposed rates will fund operation and maintenance of the sewer and stormwater systems, protection of surface and groundwater,

and restoration and preservation of Portland's watersheds, including:

- Pumping and treatment costs
- Stormwater management and protection of watershed health
- Maintenance and reconstruction of the sewer system
- Response to the City's role in Superfund





Budget Highlights

Maintain current service level. Total additions of \$2.2 million to the operating budget, including:

- Condition assessment
- Strategic planning initiatives
- Regulatory and permit compliance
- Support for current levels of service
- Capital Program sustained support
- Emergency Preparedness

Primary focus of capital program remains maintenance and reliability of the system

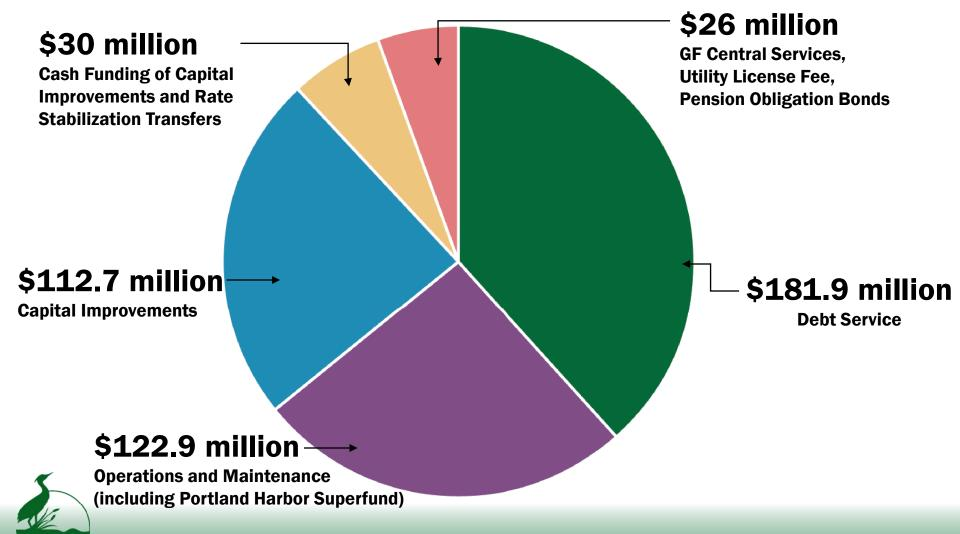








Environmental Services FY 2016-17 Proposed Budget — \$473.5 million



Residential Rates

Average single family residential monthly sewer and stormwater bill increases by \$2.20 (3.25%), from \$67.60 to \$69.80

- Sanitary sewer costs of \$41.64 per month
- Stormwater management costs of \$27.43 per month
- Portland Harbor Superfund costs of \$0.73 per month

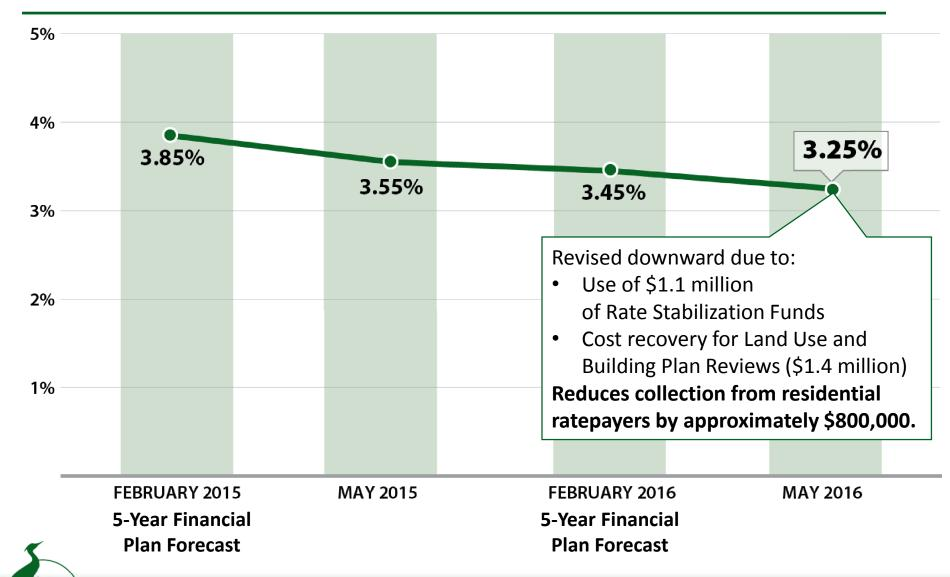


Assistance Programs

- Qualifying low income customers receive a discount of \$30.87 per month
 - Approx. 7,300 on program
- Clean River Rewards Stormwater Discount Program in effect through June 2017
 - 33,369 active contracts with a typical discount of \$8.57 on an average single family monthly residential bill

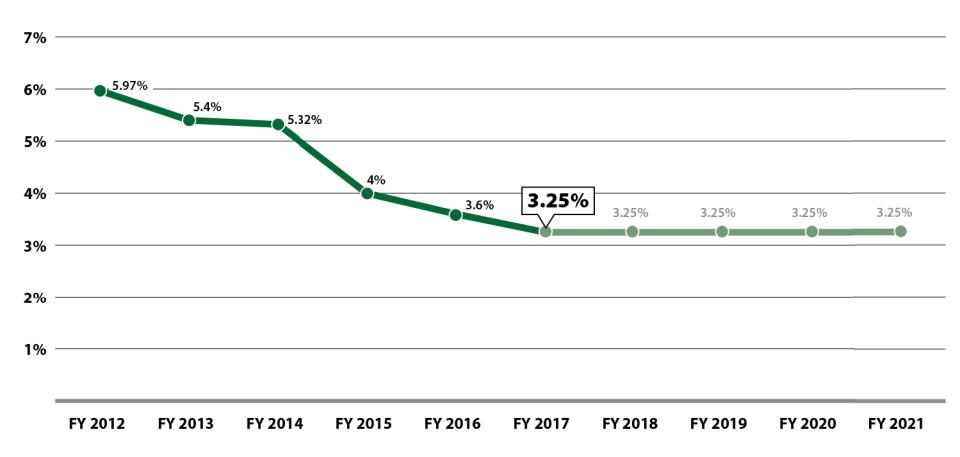


FY 2016-17 Bill Increases vs. Forecasts



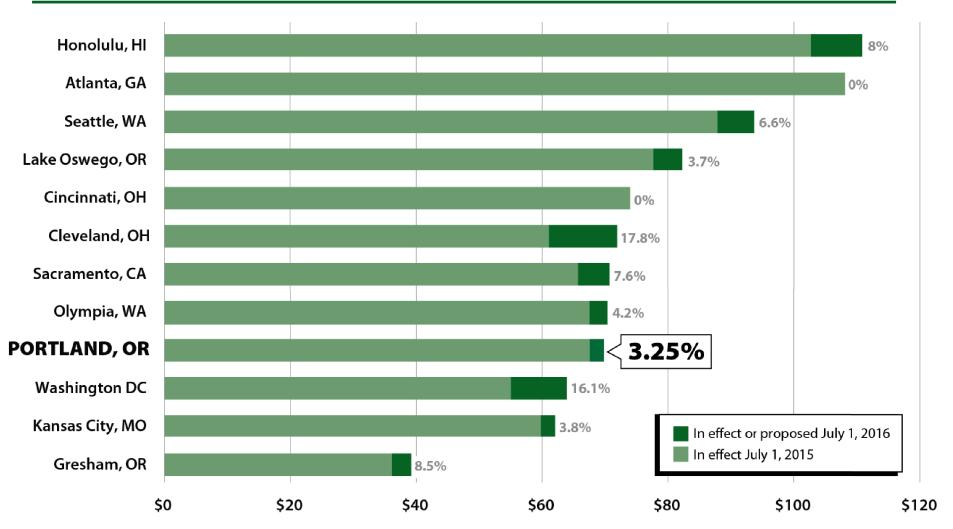
Past and Projected Bill Increases

Percentage Increases in Average Monthly Residential Bills





Monthly Sewer and Stormwater Bills





Typical Single-family Residential Water and Sewer/Stormwater Monthly Bill

