Transportation System Plan Presentation

Planning and Sustainability Commission Briefing

September 2014

WE KEEP PORTLAND MOVING.



Comprehensive Plan

Transportation Systems Plan

Our Streets



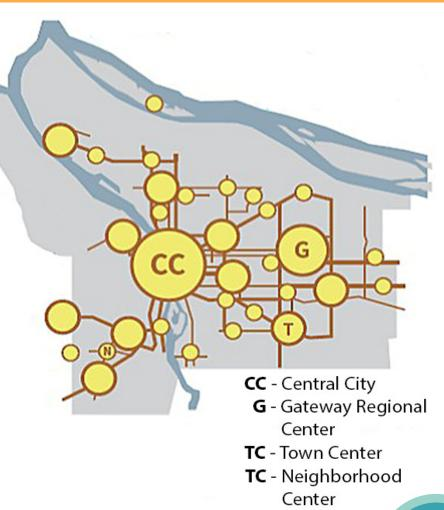
Comprehensive Plan Context

Comp Plan defines the land use direction for the City

• Where should we grow?

 What do we want the City to look like in 20 years?

Transportation System Plan & Investment to support thriving places and efficient movement of people and goods

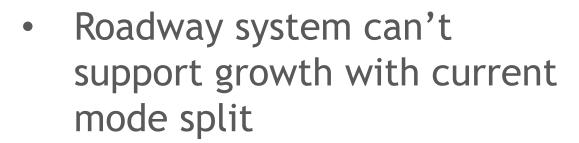


Smart TSP

Growth is coming!

120,000 new households by 2035

150,000 new commute trips per day










Smart TSP

We need a Balanced System


- More safe choices for short trips
- Saving space for longer trips and trips that must use vehicles
- A system that works for <u>Everyone</u>, including:
 - Commuters
 - **Parents**
 - Shippers
 - Disabled residents
 - Diverse populations

Must Drive? We are saving space for you!









Transportation Planning Rule





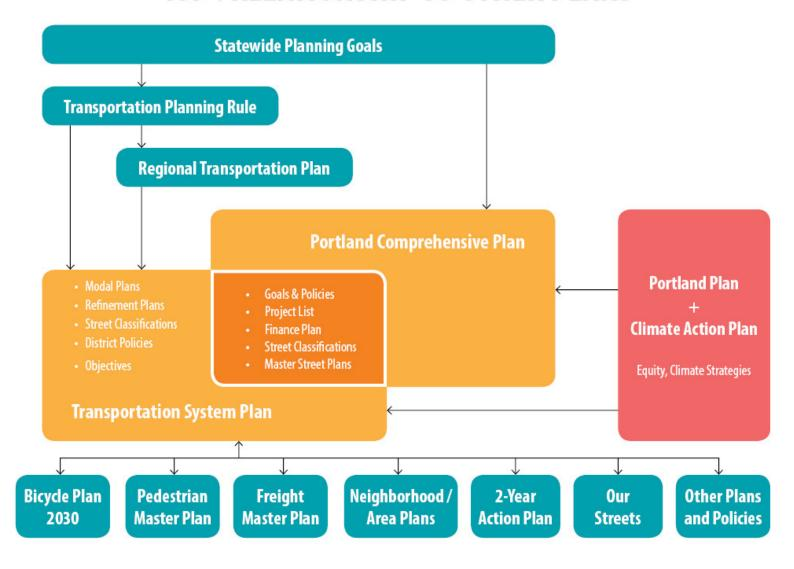


The Seven Outcomes:

- Improve access to daily needs, such as jobs, schools, grocery stores, health care
- Reduce/eliminate transportation fatalities and injuries
- 3 Improve health by increasing walking and bicycling
- Increase economic benefits, such as access to family wage jobs and freight access
- Ensure disadvantaged communities benefit
 as much or more than non-disadvantaged communities
- 6 Reduce global warming pollution from transportation
- 7 Prioritize the most cost-effective projects



TSP: RELATIONSHIP TO OTHER PLANS





2015

Portland Comprehensive Plan

- · Modal Plans
- · Refinement Plans
- Street Classifications
- District Policies
- Objectives

- Goals & Policies
- Project List
- Finance Plan
- Street Classifications
- Master Street Plans

Transportation System Plan

TODAY



Chapters 3 & 4

Urban Form/Design & Development

- 1. Land Use and Transportation
- 2. Civic corridors: Concept addressed.
- 3. Greenways.
- 4. Patten areas.
- 5. One Size does not fit all.

Chapter 6

Economic Development

- 1. Stronger Land Use and Transportation Focus
- 2. Investments and policies to meet industrial and land use goals.

Chapter 8

Public Facilities & Services

- 1. Rights-of-Way:
 Multiple uses of the right-ofway. New flexible design
 policy supports local context
 design.
- 2. Street Design: "Design for All" ages/abilities/modes of transportation, local context along street length.
- 3. Coordination
- 4. Funding
- 5. Asset Management

Chapter 9

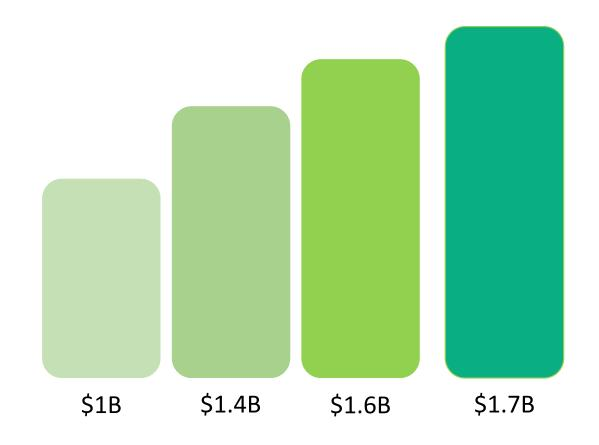
Transportation

- 1. Six Goals: function, quality of life, equity, health, prosperity, and safety.
- 2. Modal Policies: Uniform pedestrian, bicycle, and public transportation policies focus on trip destinations. Plus new automobile policy.
- 3. Modal Priorities: New "transportation hierarchy" supporting multimodal transportation system.
- 4. Funding: New policy.
- 5. LOS: New policy supporting multimodal LOS standards.
- 6. Parking: Revised policy address livability, safety, business district vitality, VMT reduction, air quality.
- 7. Transportation Affordability: New policy.

Policy Changes

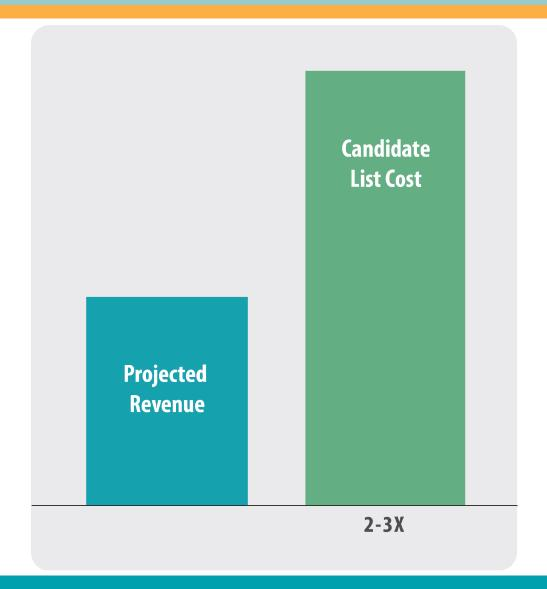


Financial Plan: Revenue Scenarios





Project Cost/Funding Gap





Program Categories

Programs	
Pedestrian Network Completion	Safe Routes to School
Bikeway Network Completion	Transit Priority
Neighborhood Greenways	Freight Priority
Livable Streets	Transportation Demand Management (TDM)
Accessible Streets	Transportation System Management (TSM)
High Crash Corridors	Parking Management

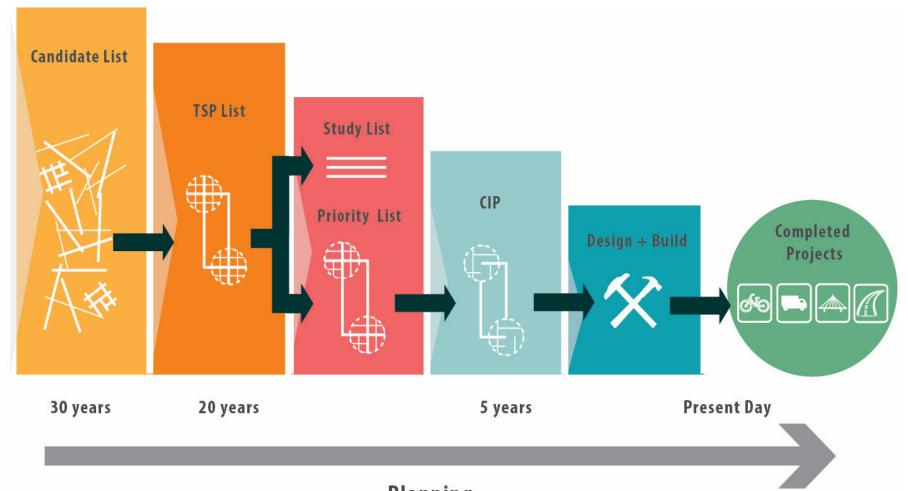


Maintenance & Operations Categories

Maintenance & Operations

Paving Preservation	Traffic Investigations
Bridges and Overpasses	Street Lighting
Signal Reconstruction	Signage
Signal Communications	Striping





Planning Timeframe



MAGNIFICENT

They fought like seven hundred



Safety

Access

Cost

Equity

Environment

Health

Economics

MOVIEWALLPAPERS.NET



Magnificent Seven

The Seven Outcomes:

- 1 Improve access to daily needs, such as jobs, schools, grocery stores, health care
- Reduce/eliminate transportation fatalities and injuries
- 3 Improve health by increasing walking and bicycling
- Increase economic benefits, such as access to family wage jobs and freight access
- Ensure disadvantaged communities benefitas much or more than non-disadvantagedcommunities
- 6 Reduce global warming pollution from transportation
- 7 Prioritize the most cost-effective projects



TSP Project/Program Tiers

Financially Constrained

Unconstrained

Dedicated Funds
Studies
Unresolved
Out





EQUITY

JOB ACCESS

HEALTH

ACCESS

SAFETY

CLIMATE



What is Our Schedule for the Comprehensive Plan?

September 9th Briefing

- Process Overview
- Policy Shifts
- Programs List
- Evaluation Criteria

October 13th Release

 Financially Unconstrained Updated Candidate Project List

November 4th PSC Hearing: CSP & TSP

- Policy Review
- Candidate List Comments
- Revised Revenue Forecast

February 24th

PSC Hearing: TSP Components of the Comp Plan

- Policy Review
- Sorted Prioritized Projects/Program List
- Financial Plan



Next Steps 2015

Portland Comprehensive Plan

- Modal Plans
- · Refinement Plans
- · Street Classifications
- · District Policies
- Objectives

- Goals & Policies
- Project List
- Finance Plan
- Street Classification:
- Master Street Plans

Transportation System Plan



Other TSP Outreach Initiatives

September

9th - BAC (Projects)

10th - Open House

16th - Open House

16th - PAC (Policy + Process)

18th - Open House

23rd - Public Hearing

25th - TEG

October

14th - BAC (Policy & Process)

14th - Portland Business

Alliance

21st - PAC (Projects)

30th - TEG

November/ December

TBD - Joint Modal

Committee Meeting (2)

TBD - Targeted Stakeholder

Meetings (4)

Nov. 18th - TEG

Dec. 12th - TEG



Thank You



For more information please contact:

Courtney Duke - Policy/Process Courtney.Duke@portlandoregon.gov 503-823-7265

Peter Hurley - Projects/Programs/Performance Peter.T.Hurley@portlandoregon.gov 503-823-5007