

# Better Housing by Design:

### An update to Portland's Multi-Dwelling Zoning Code

## Work Session #5

## **Planning and Sustainability Commission**

December 11, 2018



Bureau of Planning and Sustainability Innovation. Collaboration. Practical Solutions.



### Better Housing by Design Work Session December 11, 2018

### **Topics:** BHD-RIP reconciliation, carry-over topics

Specific items under consideration:

- 1. BHD-RIP regulations for front garages and parking
- 2. Updates:
  - Visitability bonus
  - Analysis of East Portland deep rear setbacks proposal





### Intent of front garage and parking limitations:

- Contribute to pedestrian-friendly street environments
- Continue neighborhood patterns of front yards/gardens
- Preserve options for on-street parking and street trees








#### Issues with front garages and parking:

- Impacts pedestrian environment and neighborhood context
- Paved areas instead of front yards and gardens
- Loss of on-street parking and space for street trees
- Accessibility issues with living space raised above garages









### Alternatives and trade offs: front parking

- Negative impact on street environment, parking, street trees
- Provides off-street parking / storage
- Allows for backyards










### Alternatives and trade offs: rear parking

- Pedestrian-friendly street environment, on-street parking and street trees
- Provides off-street parking / storage
- More impervious surfaces, loss of backyards








### Alternatives and trade offs: no parking

- Pedestrian-friendly street environment, on-street parking and street trees
- No off-street parking, less storage/flex space
- Less impervious surfaces, more opportunities for backyards








<u>Both BHD and RIP</u> would prevent garages from occupying the majority of ground-level facades (50% limit)







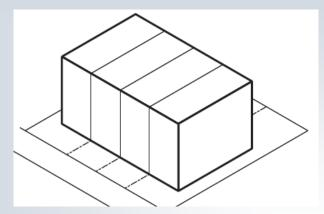


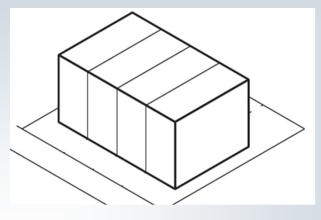
# <u>Both BHD and RIP</u> allow front garages when occupying no more than 50% of facades













**Attached Houses** 




Townhouses



Bureau of Planning and Sustainability Innovation. Collaboration. Practical Solutions.







Calculation of 50% garage limit:

- <u>BHD</u>: Based on combined frontage of attached units for all housing types.
- <u>RIP</u>: As above for duplexes/triplexes/fourplexes, but calculated separately for each unit for attached houses.









### Both limit front vehicle areas to 40% of frontage, but:

- <u>BHD</u>: Does not allow parking in front of front building line for <u>any type of housing</u>.
- <u>RIP</u>: Allows front parking for duplexes and triplexes, <u>but</u> not for fourplexes or narrow attached houses.









White doors above are for flex space, not garages





Other front parking examples, allowed by RIP (duplexes/triplexes), but not BHD.





Triplex examples:



Parking entirely in front of building

Allowed by RIP, but not BHD



Front parking behind front building line

Allowed by BHD and RIP



No off-street parking


- Allowed by BHD and RIP
- Front parking limits for duplexes and triplexes:
- <u>BHD</u>: Not allowed between <u>front building line</u> and street.
- <u>RIP</u>: Allows front parking (as long as limited to 40% of frontage)

(see also next topic)











Front of building

Front parking limits for duplexes and triplexes:

- BHD: Not allowed between <u>front building line</u> and street.
- <u>RIP</u>: Allows front parking (as long as limited to 40% of frontage)

(see also next topic)









Differences in limiting front parking for attached houses:


- <u>BHD</u>: Does not allow parking between <u>front building line</u> and street, but can be to <u>side</u> of building front and in front of other portions of building.
- <u>RIP</u>: On narrow lots, parking prohibited between <u>any portion</u> of building and street (but allowed for duplexes/triplexes).











## Differences in limiting front parking:

- <u>BHD</u>: Does not allow parking between <u>front building line</u> and street, but can be to <u>side</u> of building front and in front of other portions of building.
- <u>RIP</u>: On narrow lots, parking prohibited between <u>any portion</u> of building and street (but allowed for duplexes/triplexes).

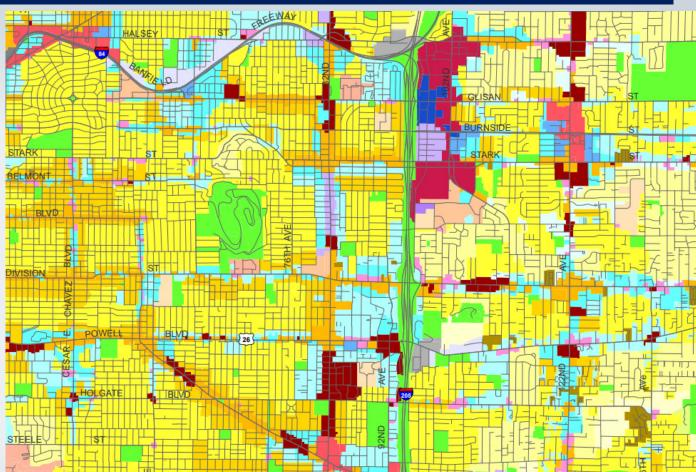












### What is more important?


- Regulatory consistency based on housing type?
- Vary based on type of zone / location?





## **TOPIC 1: Front Garage Limitations**





## Base 50% garage limit on combined frontage?

- A. Allow for all housing types, including attached houses.
- B. Allow for all housing types, except attached houses.
- C. Both A and B (different approaches are fine).
- D. Never allow limit garages to 50% of each attached unit, whether or not on separate lots.





## **TOPIC 2: Front Parking Limitations**





## Allow parking in front of buildings?


- A. Do not allow for any housing type.
- B. Allow for all housing types, <u>except fourplexes and attached</u> <u>houses</u>.
- C. Both A and B (different approaches are fine).
- D. Allow for all housing types (as long as no more than 40% of frontage).





## **TOPIC 3: Parking to Side of Front of Building**





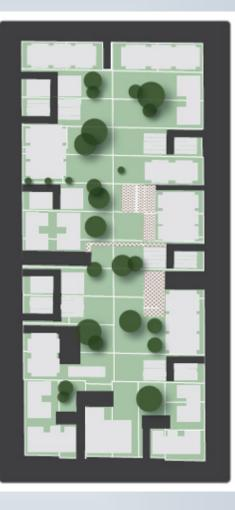
<u>Allow parking to side of front building line (but in front of other portions of buildings)</u>?

- A. Allow for all housing types, including attached houses.
- B. Allow for all housing types, except attached houses.
- C. Both A and B (different approaches are fine).
- D. Never allow no parking in front of any portion of buildings.









## Update on

## **Eastern Portland**

## **Deep Rear Setback Analysis**





Intent: Continue East Portland mid-block areas through requirements for deep rear setbacks



Exemptions for projects providing large centralized outdoor space or streets



Bureau of Planning and Sustainability Innovation. Collaboration. Practical Solutions.



Intent: Continue East Portland mid-block areas through requirements for deep rear setbacks



Example of recent development



Example of 25% depth-of-site setback


#### **Proposal:** Require rear setbacks equivalent to 25% of site depth





- At least 50% of setback must be landscaped.
- Rest can include parking or buildings with indoor common area.
- Exemptions for central open spaces, new street connections, corner sites, and sites less than 100' deep.





Central courtyard (must be at least 10% of site area)

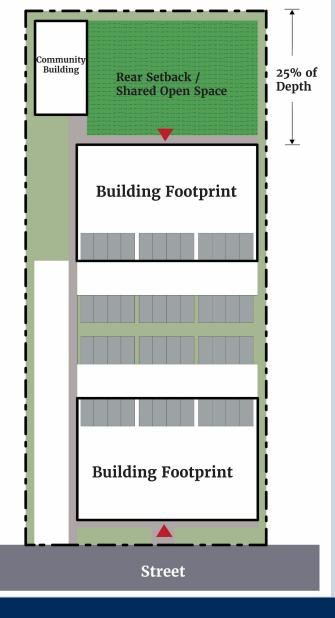






- At least 50% of setback must be landscaped.
- Rest can include parking or buildings with indoor common area.
- Exemptions for central open spaces, new street connections, corner sites, and sites less than 100' deep.

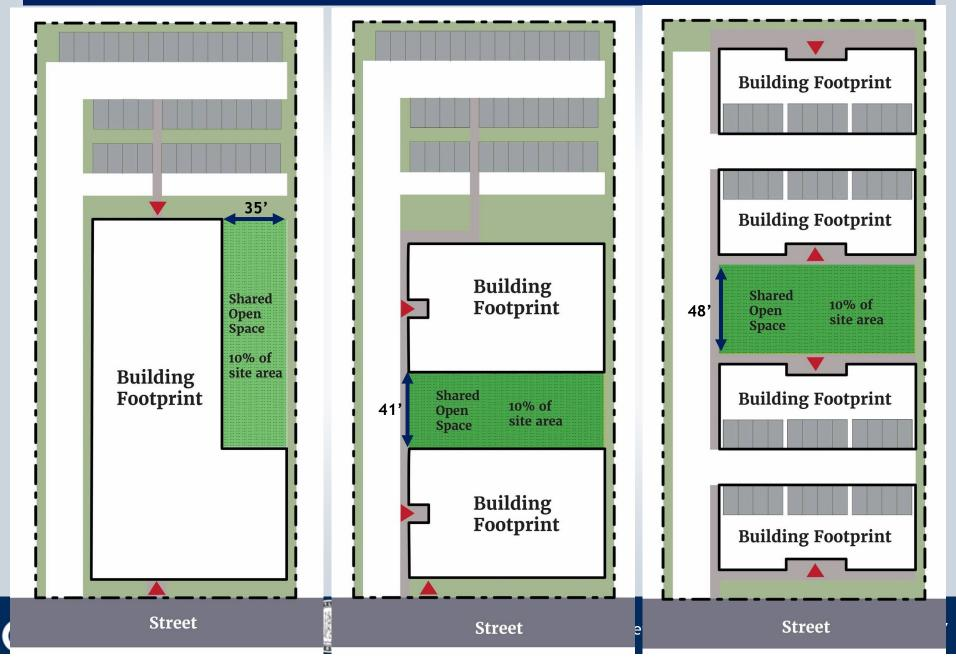









### Eastern Portland Deep Rear Setbacks Analysis



## Eastern Portland Deep Rear Setbacks Analysis







Examples in Eastern Portland that would meet the exemption for centralized common area (min. 10% of site area)



Bureau of Planning and Sustainability Innovation. Collaboration. Practical Solutions.



## **Development Bonus for Visitable Units**



### Staff Proposal:

- Provide a development bonus providing 25% additional FAR for projects providing visitable units.
- To qualify, at least 25% of units would need to be designed to meet visitability standards (same as RIP)





### **Bonus FAR Options**





**Bonus FAR** Up to 50% above base

full 50% bonus

Inclusionary housing:

- Allowed by right
- Varies by zone

**Base FAR** 

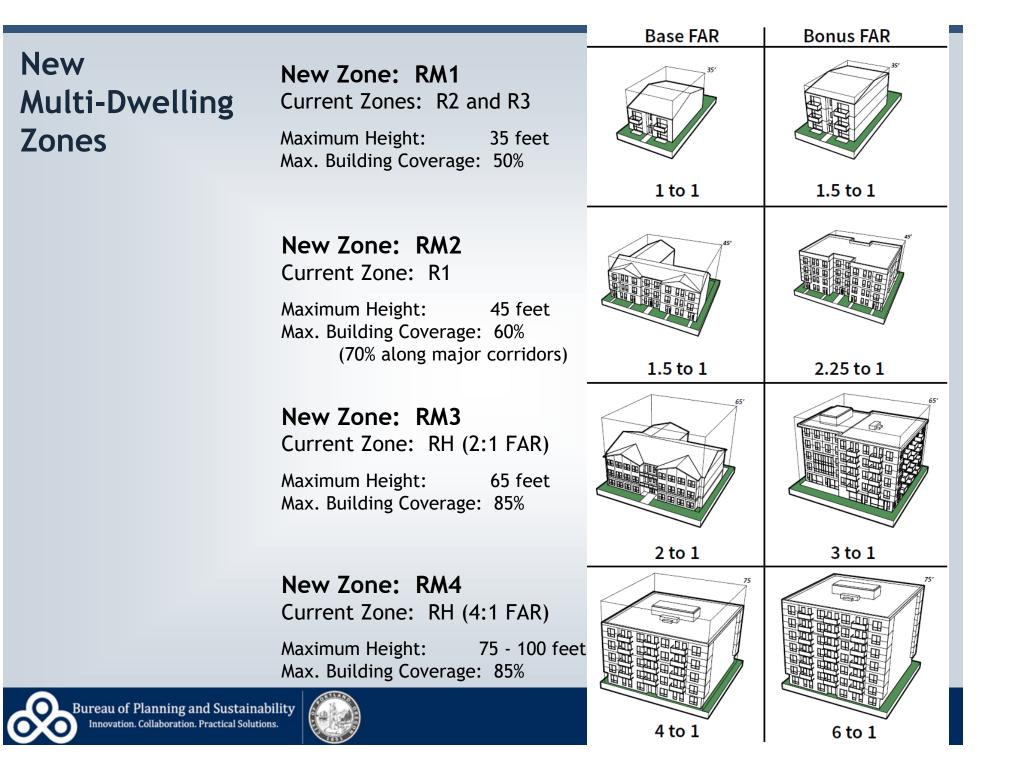
- Moderate income family housing: 25% bonus (at least half of units must have 3 bedrooms affordable at 100% of MFI)
- Visitable units: 25% bonus (at least 25% of units must meet visitability standards)
- FAR transfers from sites preserving:
  - Existing affordable housing
  - Trees
  - Historic resources



#### Bonus FAR 100% above base

 Special bonus for deeper housing affordability

> (At least half of units must be affordable at 60% MFI)



## **Remaining Work Sessions and Topics**

#### November 13 (2 hours) – Work Session #3

- Historic district provisions (continued)
- Visitability

#### November 27 (2 hours) – Work Session #4

- Parking design
- Building and site design
- Setbacks

#### December 11 (2.5 hours) – Work Session #5

- Additional items related to reconciling BHD and RIP proposals
- Carry-over items from previous work sessions

#### April 9 (2 hours) – Recommendation

- Final reconciliation of decisions
- Vote on recommendation

(April 23<sup>rd</sup> is also scheduled, in case an additional session is needed)







# Better Housing by Design:

### An update to Portland's Multi-Dwelling Zoning Code

## Work Session #5

## **Planning and Sustainability Commission**

December 11, 2018



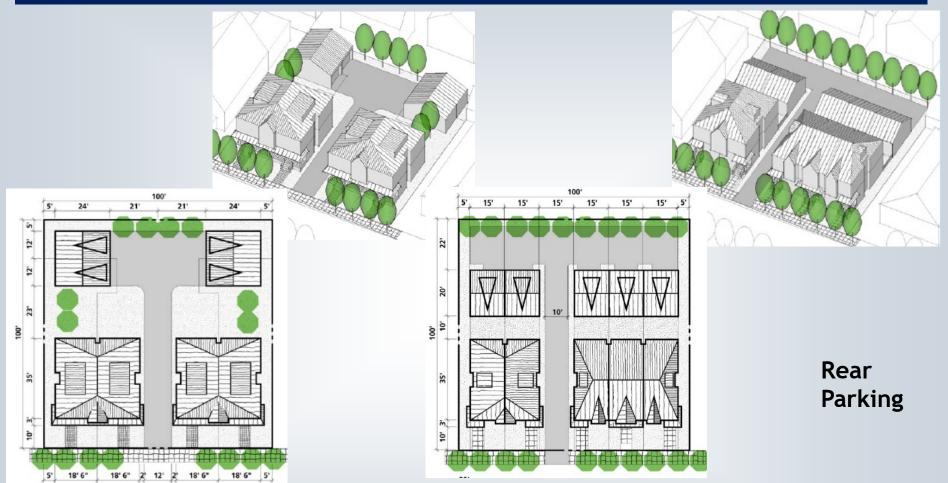
Bureau of Planning and Sustainability Innovation. Collaboration. Practical Solutions.



## **Reference Slides**



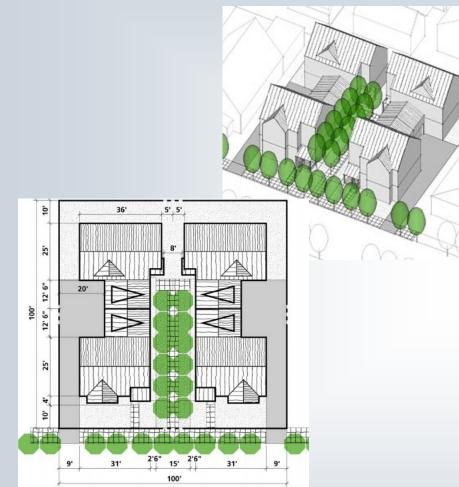




### Examples of attached housing with rear or shared access parking.







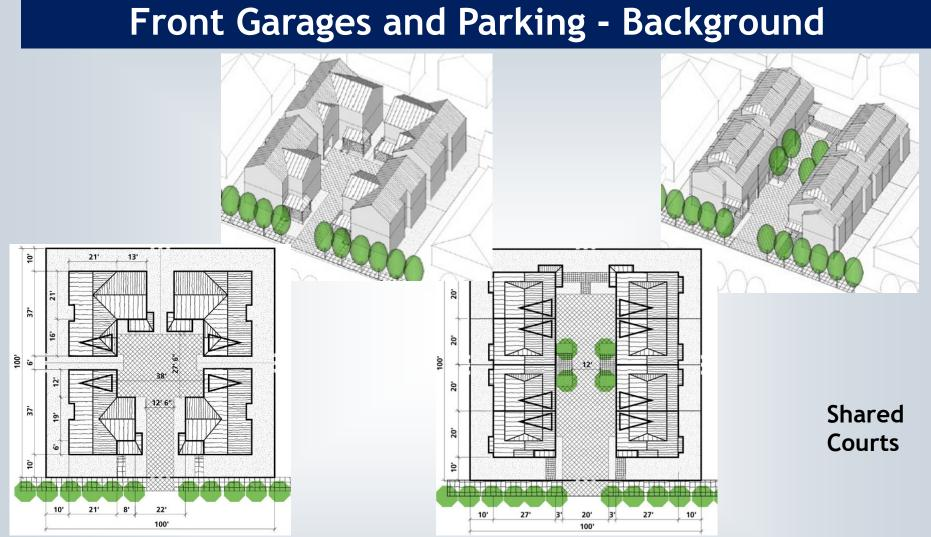
Units oriented to common greens, with rear parking



#### Examples of attached housing with rear or shared access parking.





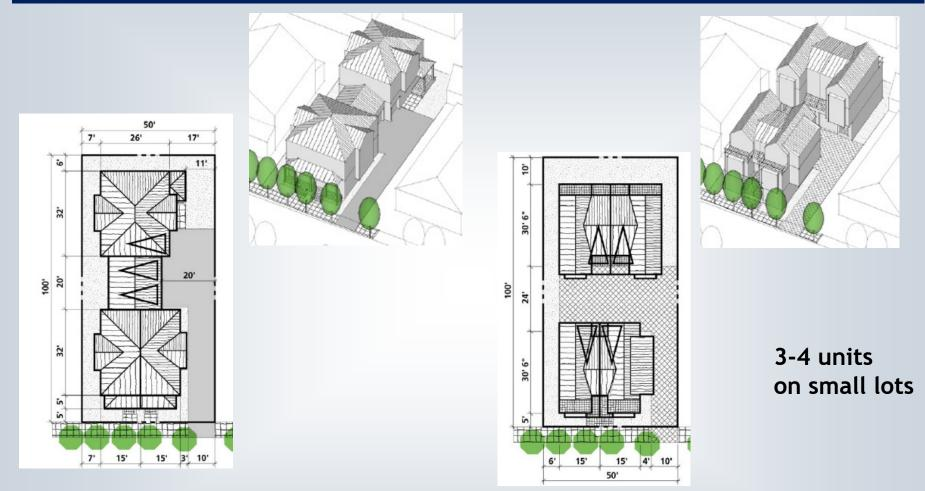


#### Examples of attached housing with rear or shared access parking.









### Examples of attached housing with rear or shared access parking.





## **Detached Houses - Background**

Multi-dwelling zones: 3' side setbacks





Single-dwelling zones: 5' side setbacks



Historic detached houses on 25' lots

### Differences in regulation of narrow lot detached houses

- BHD allows with min. lot width of 25' 3' side setbacks (allows wider houses)
- RIP allows with min. lot width of 26' 5' side setbacks





## Parking pads - alternative to garages













# PBOT requirements for shared driveways:

- Driveways for narrow lots (18'-28') must be combined into a 14' driveway approach at front property line.
- Driveways for other attached units must be paired (18'-20' driveway approach at front property line)

Intent is to preserve on-street parking

