## **Exhibit 3.1 Demographic Characteristics of Sheltered Homeless Persons**

Reporting Year: 10/1/2008 - 9/30/2009

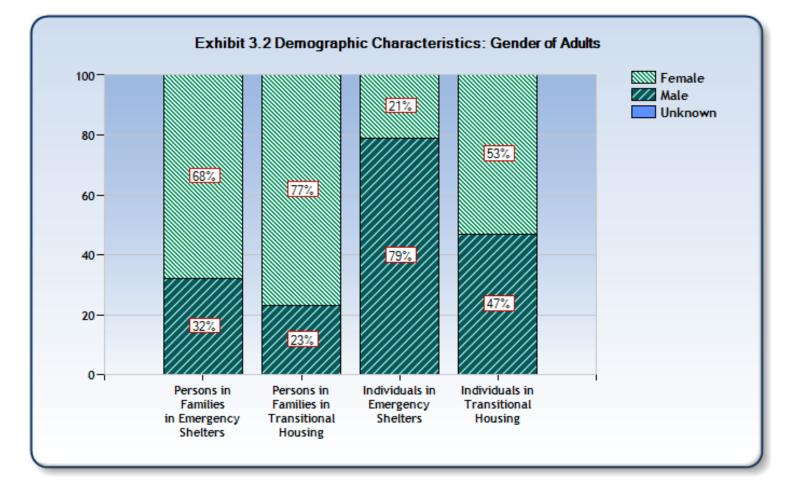
Site: Portland-Gresham-Multnomah County CoC

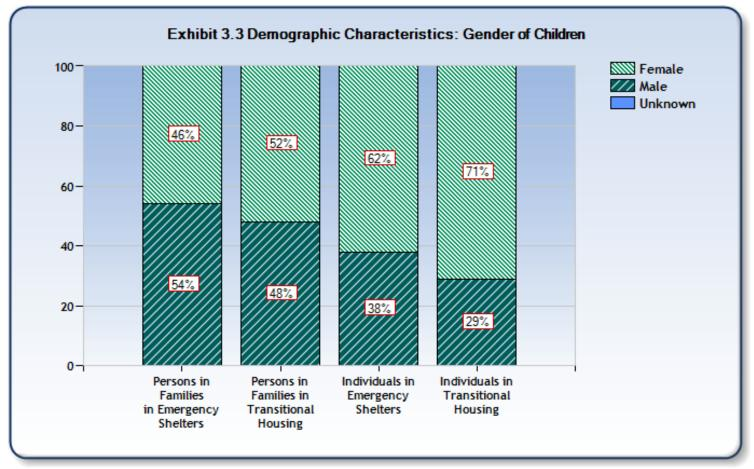
Characteristics	Persons in Families in Emergency Shelters	Persons in Families in Transitional Housing	Individuals in Emergency Shelters	Individuals in Transitional Housing
Number of Sheltered Homeless Persons <sup>1</sup>	476	1,428	1,641	1,746
Number of Sheltered Adults <sup>2</sup>	184	570	1,477	1,705
Number of Sheltered Children	289	858	164	41
Gender of Adults				
Female	68%	77%	21%	53%
Male	32%	23%	79%	47%
Unknown	0%	0%	0%	0%
Gender of Children				
Female	46%	52%	62%	71%
Male	54%	48%	38%	29%
Unknown	0%	0%	0%	0%
Ethnicity				
Non-Hispanic/non-Latino	74%	80%	91%	94%
Hispanic/Latino	26%	20%	9%	9%
Unknown	0%	0%	0%	0%
Race				
White, non-Hispanic/non-Latino	28%	46%	66%	64%
White, Hispanic/Latino	17%	4%	4%	2%
Black or African American	32%	27%	19%	23%
Asian	13%	2%	1%	1%
American Indian or Alaska Native	3%	7%	3%	4%
Native Hawaiian or other Pacific Islander	1%	1%	1%	0%
Several races	6%	13%	6%	6%
Unknown	0%	0%	0%	0%
Age				
Under 1	4%	7%	0%	0%
1 to 5	20%	19%	0%	0%
6 to 12	26%	22%	0%	0%
13 to 17	11%	12%	9%	2%
18 to 30	13%	19%	10%	17%
<i>31 to 50</i>	24%	19%	51%	54%
51 to 61	1%	1%	26%	24%
62 and older	0%	0%	4%	3%
Unknown	1%	0%	0%	0%

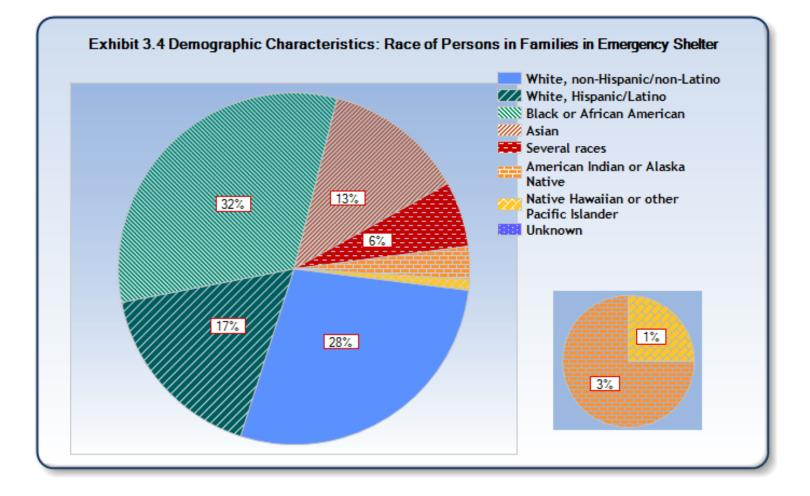
Characteristics	Persons in Families in Emergency Shelters	Persons in Families in Transitional Housing	Individuals in Emergency Shelters	Individuals in Transitional Housing
Persons by Household Size				
1 person	0%	0%	93%	94%
2 persons	12%	24%	4%	6%
3 persons	20%	28%	2%	0%
4 persons	23%	22%	0%	0%
5 or more persons	46%	26%	0%	0%
Unknown	0%	0%	0%	0%
Veteran (adults only)				
Yes	2%	2%	21%	7%
No	98%	98%	79%	93%
Unknown	0%	0%	0%	0%
Disabled (adults only)				
Yes	19%	33%	49%	87%
No	81%	67%	51%	13%
Unknown	0%	0%	0%	0%

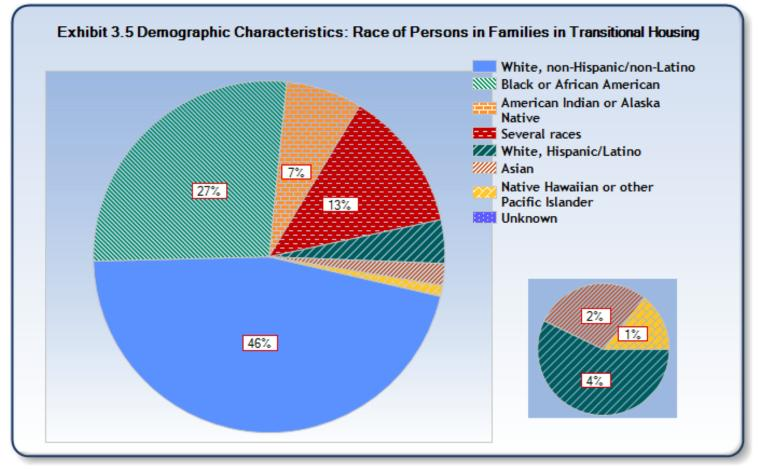
<sup>1</sup> This is the number of sheltered homeless persons from your community's raw data. These numbers do not include persons that are served by "victim service providers," including rape crisis centers, battered women's shelters, domestic violence transitional housing programs, and other programs whose primary mission is to provide services to victims of domestic violence, dating violence, sexual assault, or stalking.

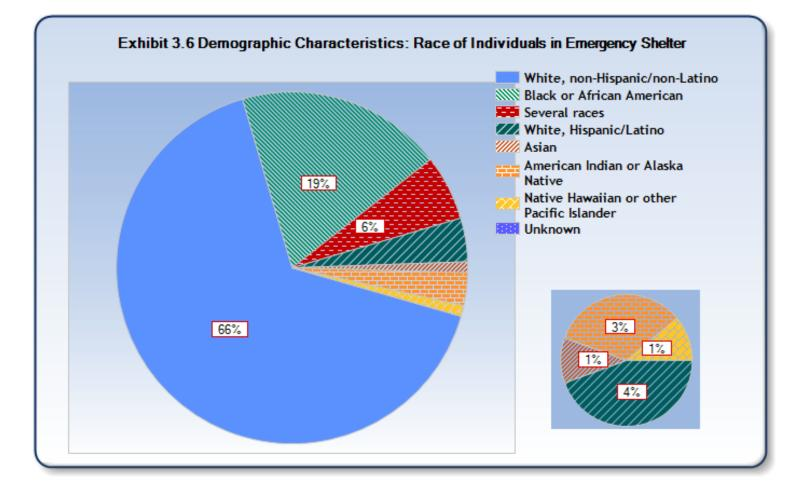
 $^2$  This is the number of sheltered homeless adults from your community's raw data. These numbers do not include persons that are served by "victim service providers," including rape crisis centers, battered women's shelters, domestic violence transitional housing programs, and other programs whose primary mission is to provide services to victims of domestic violence, dating violence, sexual assault, or stalking.

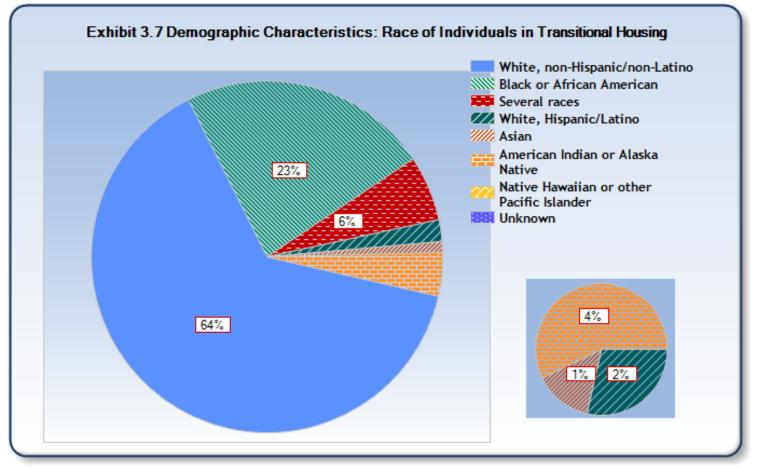


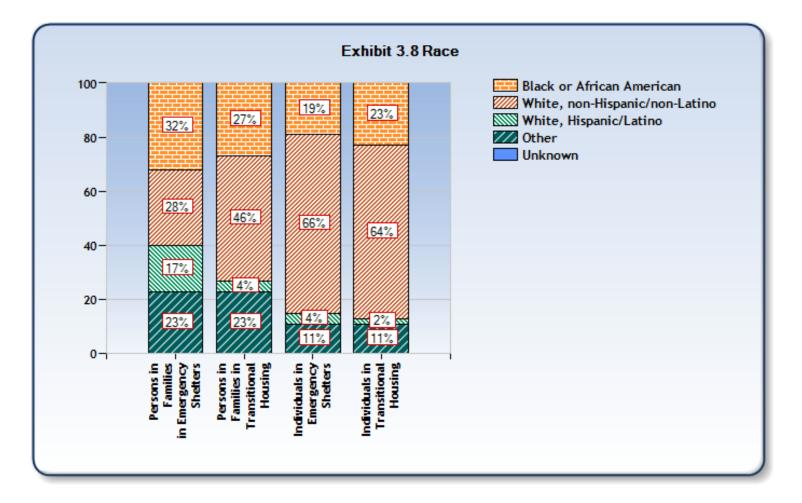


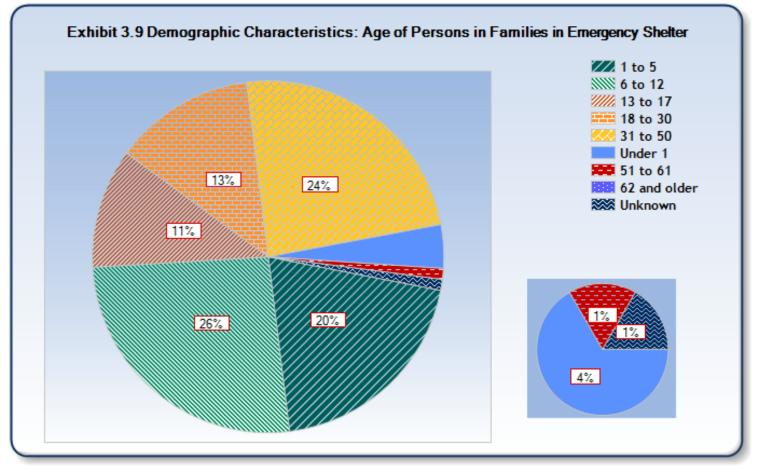


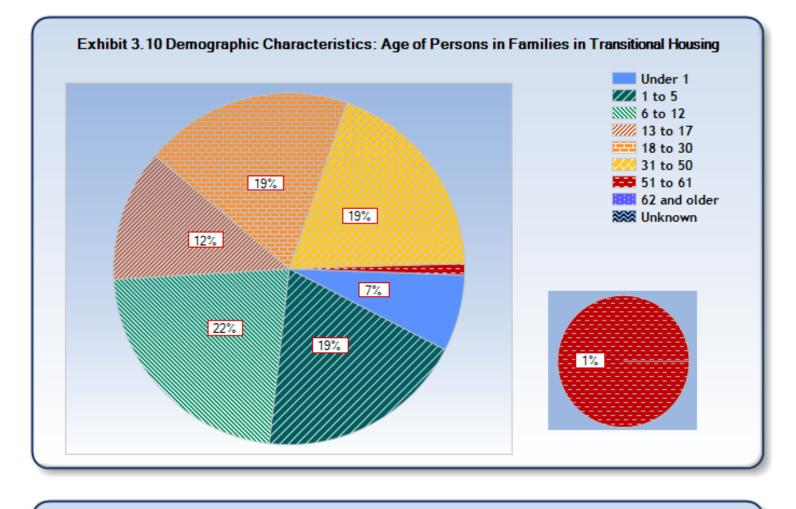


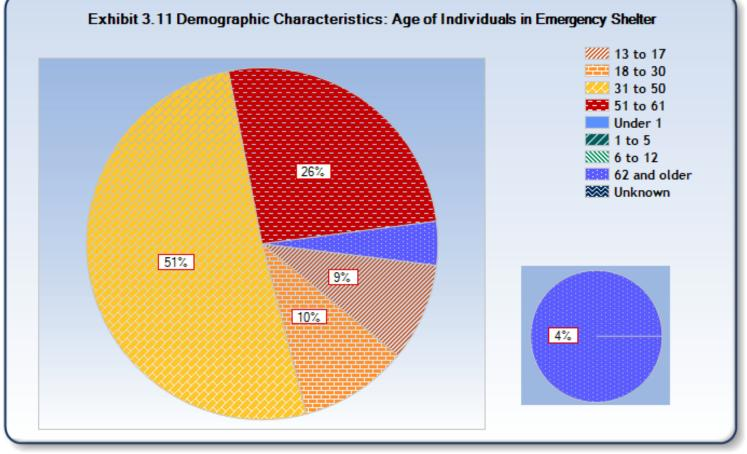


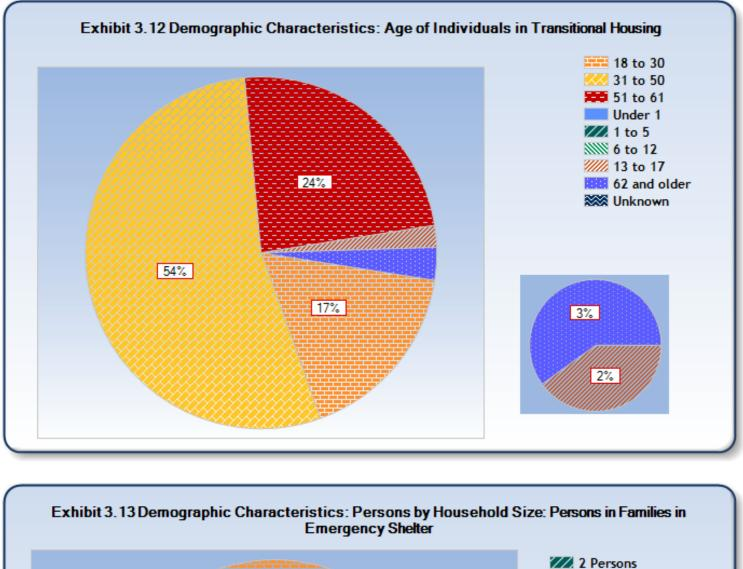


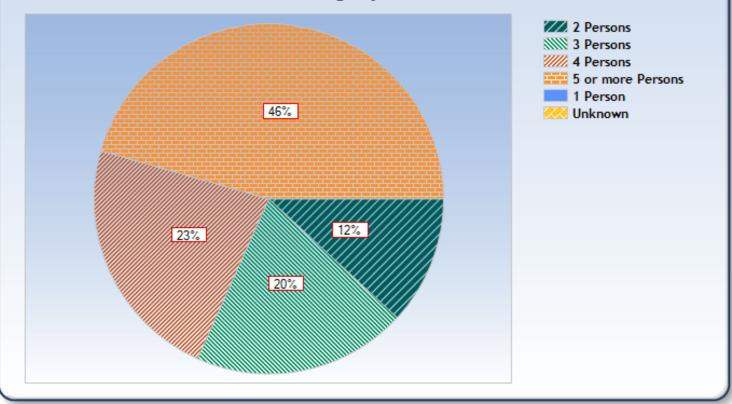


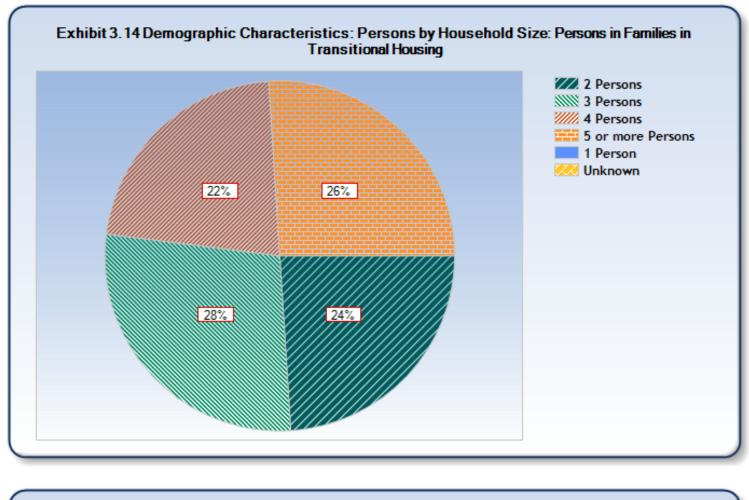


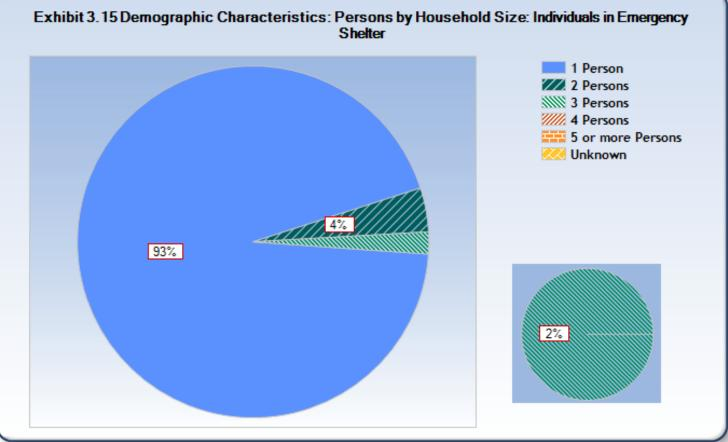


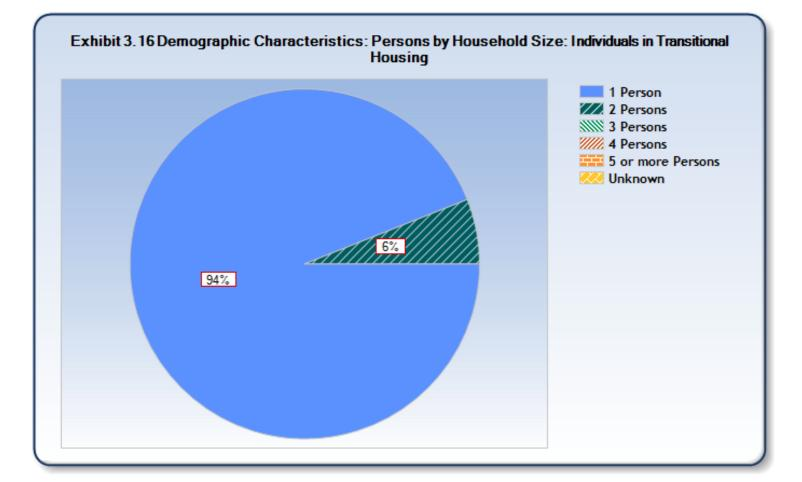


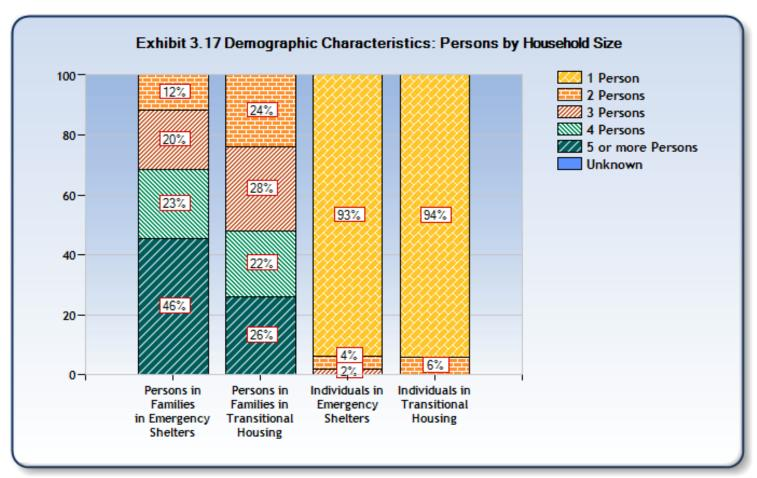


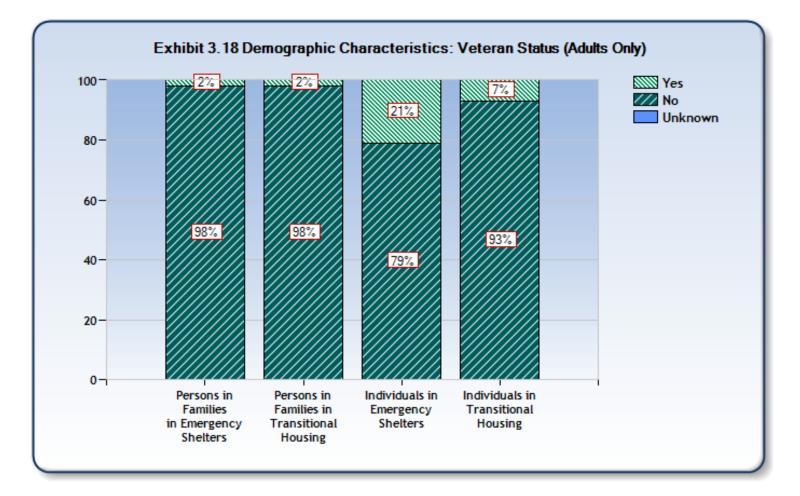


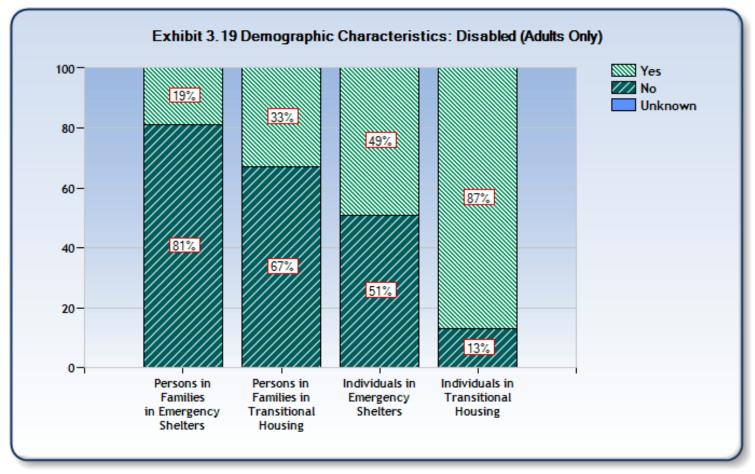












\*\* Data in this category did not meet minimum participation criteria for participation in HUD's Annual Homeless Assessment Report.

U.S. Department of Housing and Urban Development Office of Special Needs Assistance Programs 451 Seventh Street, SW Room 7262 Washington, DC 20410

Developed under contract with the U.S. Department of Housing and Urban Development <u>Privacy Statement</u>