
# THE PORTLAND PLAN PROGRESS REPORT











### **PORTLAND PLAN AT A GLANCE**

### Framework for Equity

Close the gaps

Engage the community

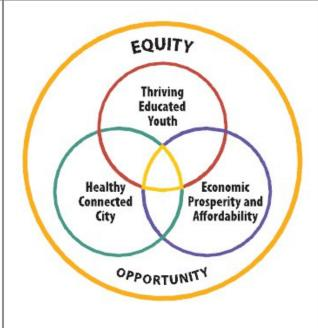
**Build partnerships** 

Launch a racial and ethnic justice initiative

Increase focus on disability equity

Increase internal accountability

### 3 Integrated Strategies



### 12 Measures of Success

- 1. Equity and inclusion
- 2. Resident satisfaction

- 3. Educated youth
- 4. Prosperous households
- 5. Growing businesses
- 6. Job growth
- 7. Transit and active transportation
- 8. Reduced carbon emissions
- 9. Complete neighborhoods
- 10. Healthier people
- 11. Safer city
- 12. Healthy watersheds



### **EQUITY FRAMEWORK**

- Close the gaps
- Engage the community
- Build partnerships
- Launch a racial/ethnic justice initiative
- Increase focus on disability equity
- Increased internal accountability











### **PORTLAND PLAN PARTNERS**

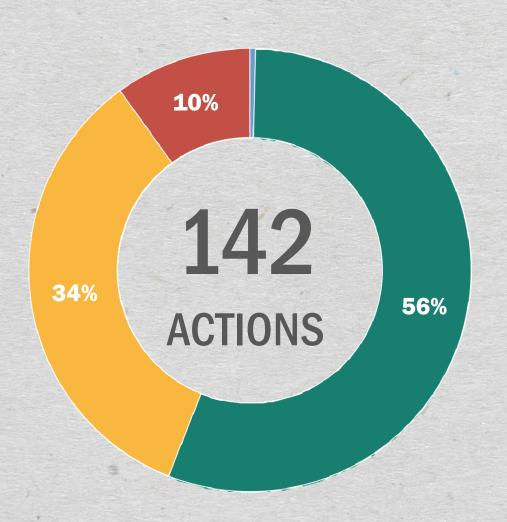
- City of Portland
- Multnomah Count
- Metro
- TriMet
- Portland Development Commission
- Portland State University
- Mount Hood Community College
- Portland Community College
- Portland Public Schools
- David Douglas School District
- Parkrose School District
- Reynolds School District
- Centennial School District

- OHSU
- Home Forward
- DLCD
- ODOT
- West Multnomah Soils and Water Conservation District
- East Multnomah County
   Drainage District
- WorkSystems, Inc.
- Multnomah Education Service District
- Port of Portland
- Regional Arts and Culture Council

### THE PORTLAND PLAN LAID THE FOUNDATION



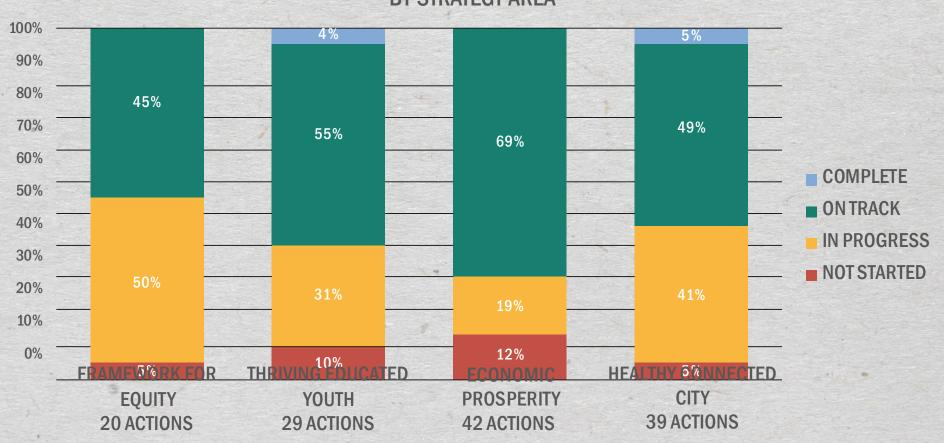
# NOTABLE PROGRESS ACROSS ALL STRATEGIES



- COMPLETE
- ON TRACK
- IN PROGRESS
- NOT STARTED
- 80 are complete or on track
- 48 are in progress
- 14 have made little progress

### NOTABLE PROGRESS ACROSS ALL STRATEGIES

# COMPLETION STATUS OF ACTION ITEMS BY STRATEGY AREA



## 12 MEASURES OF SUCCESS



**JOB GROWTH** 



**EDUCATED YOUTH** 



REDUCED CO<sub>2</sub> EMISSIONS



**TRANSIT & ACTIVE TRANSPORT** 



**GROWING BUSINESS** 



**HEALTHY WATERSHEDS** 



**COMPLETE NEIGHBORHOODS** 



**HEALTHY PEOPLE** 



SAFER CITY



**RESIDENT SATISFACTION** 



**EQUITY AND INCLUSION** 

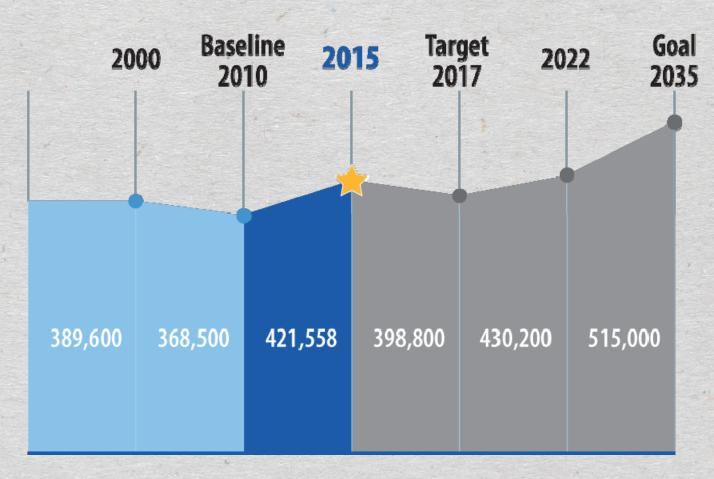


**PROSPEROUS HOUSEHOLDS** 

# **JOB GROWTH**



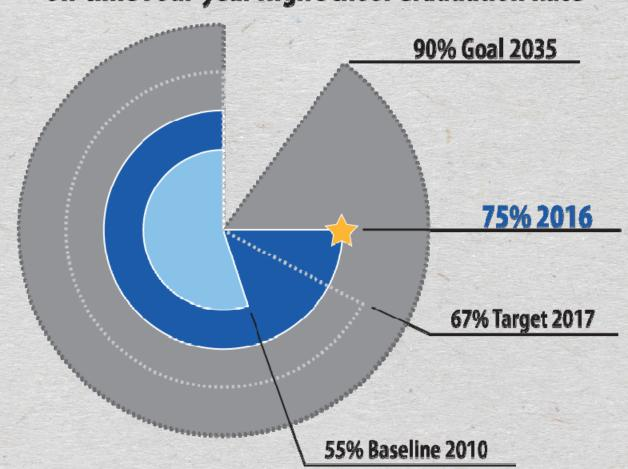




# **EDUCATED YOUTH**



### **On-time Four-year High School Graduation Rate**

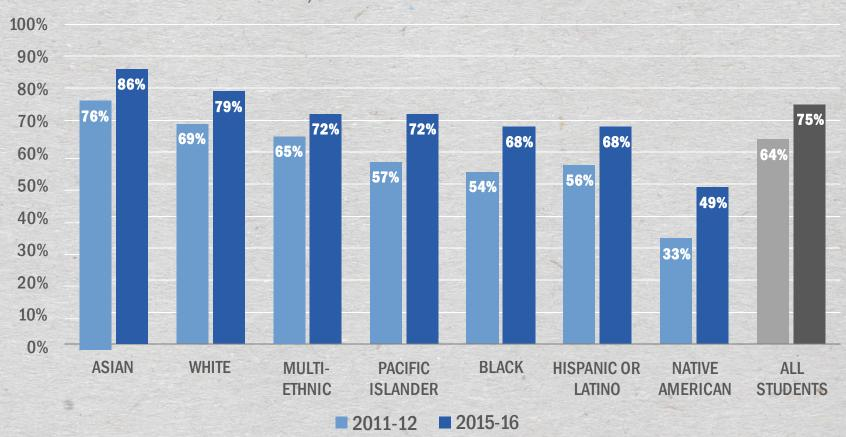


### **ON-TIME GRADUATION RATES BY RACE**



### **FOUR-YEAR GRADUATION RATES**

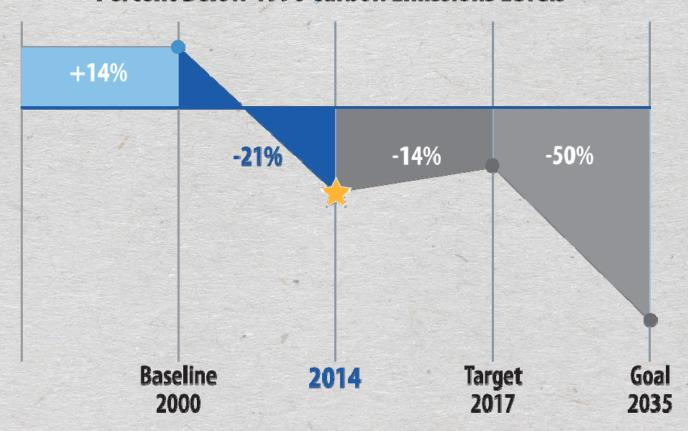
PPS, DAVID DOUGLAS AND PARKROSE



# **REDUCED CARBON EMISSIONS**

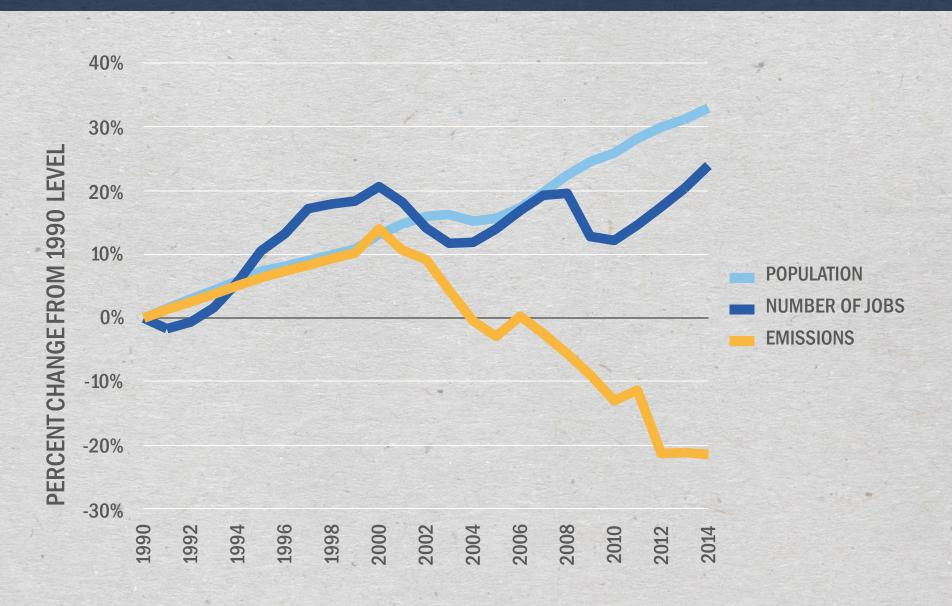


### **Percent Below 1990 Carbon Emissions Levels**



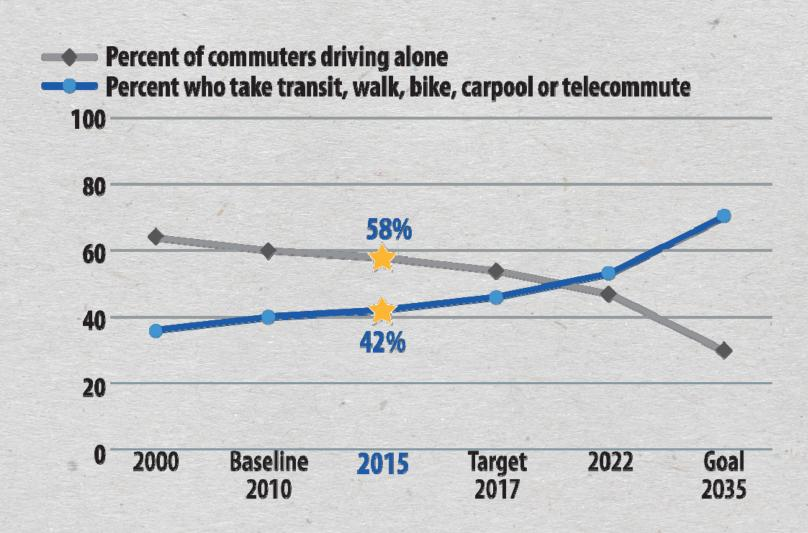
# REDUCED CARBON EMISSIONS





# TRANSIT AND ACTIVETRANSPORTATION

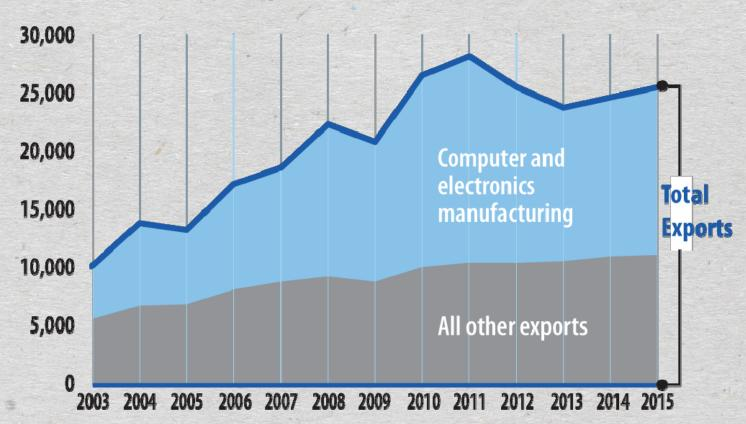




## **GROWING BUSINESS**







# **HEALTHY WATERSHEDS**



Water Quality Index	2010-14	Goal 2035	
Columbia Slough	57	60	
Johnson Creek	51	60	
Fanno Creek	55	60	
Tryon Creek	61	60	
Willamette River Mainstem	67	75	
Willamette River Tributaries	61	75	

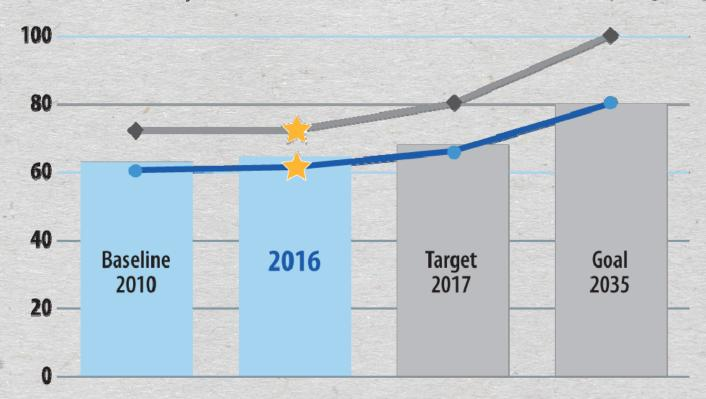
1	Tree Canopy	Baseline 2003	2007	2016	Target 2017	Goal 2035
		26%	29%	32%	28%	33%

## **COMPLETE NEIGHBORHOODS**



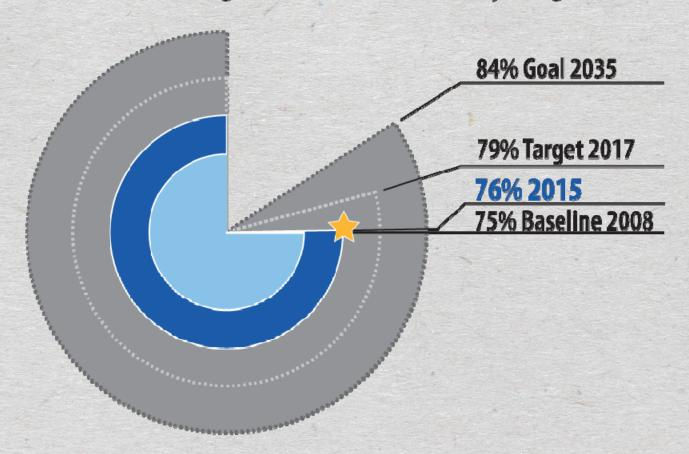


Access to Healthy Food Access to Parks (within ½ mile of park/greenspace)

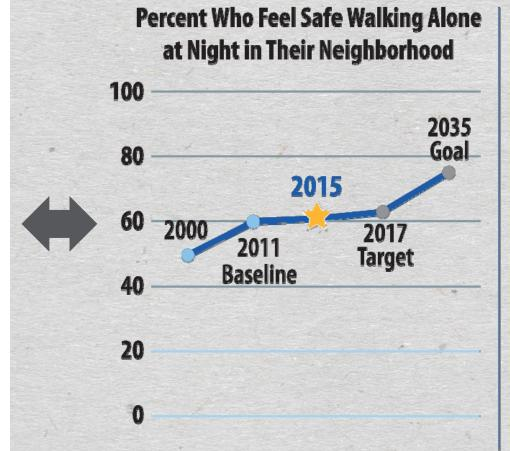


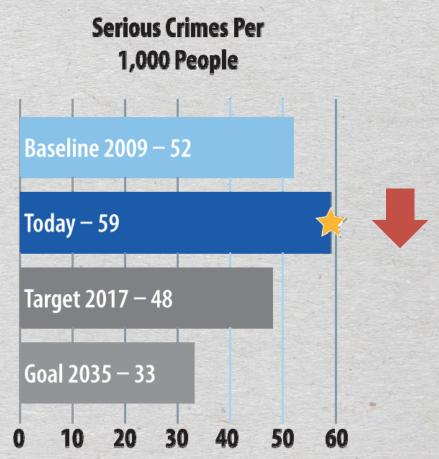
# **HEALTHY PEOPLE**

### Percent of Eighth Graders at a Healthy Weight



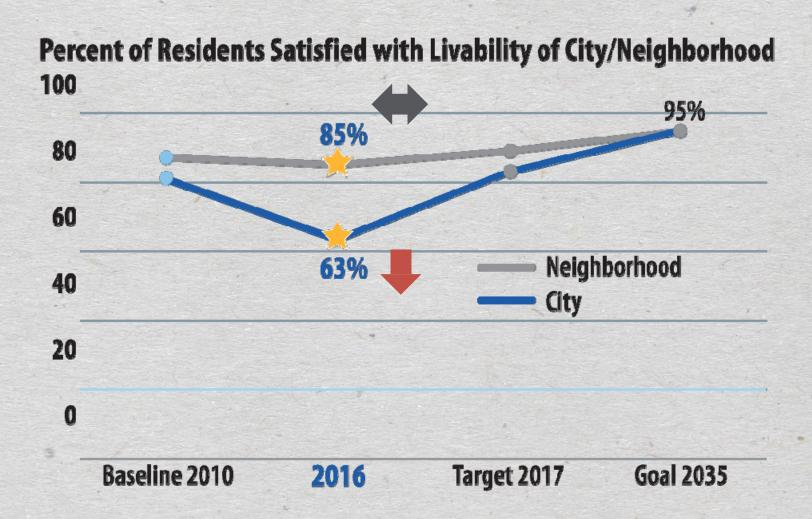
### **SAFER CITY**



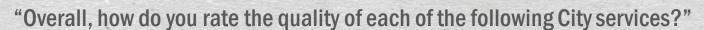


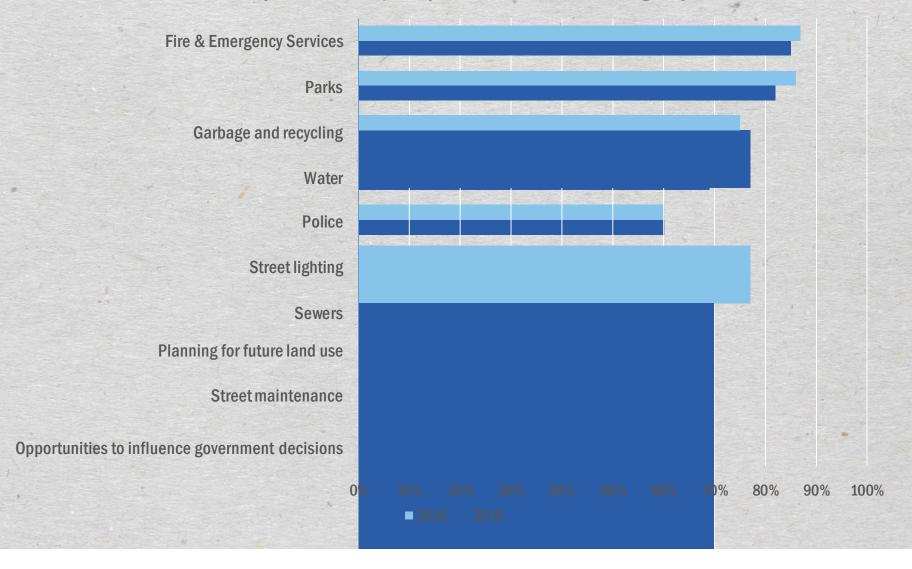
### **RESIDENT SATISFACTION**



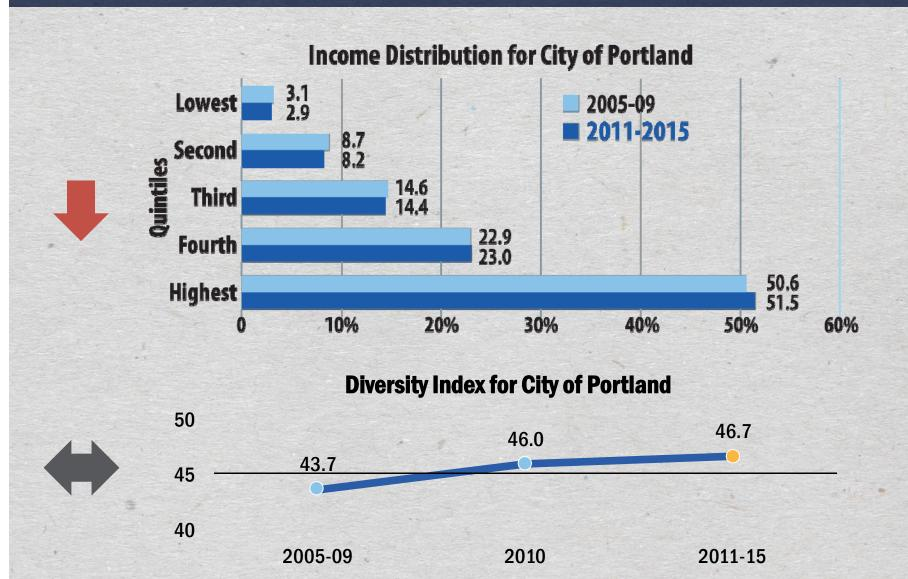


## RESIDENT SATISFACTION





## **EQUITY AND INCLUSION**



### MEDIAN HOUSEHOLD INCOME BY RACE



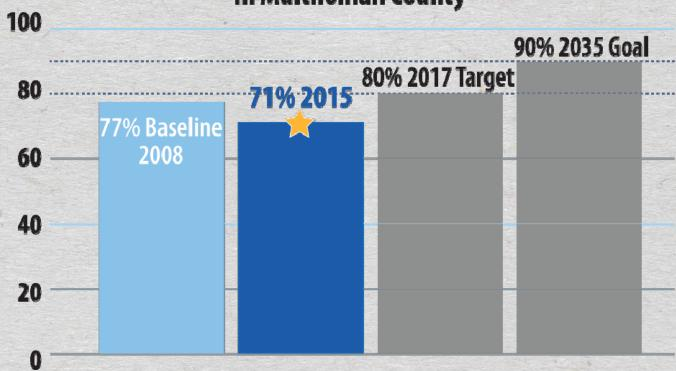
# MEDIAN HOUSEHOLD INCOME BY RACE OR ETHNICITY PORTLAND, 0R 2011-15



### PROSPEROUS HOUSEHOLDS





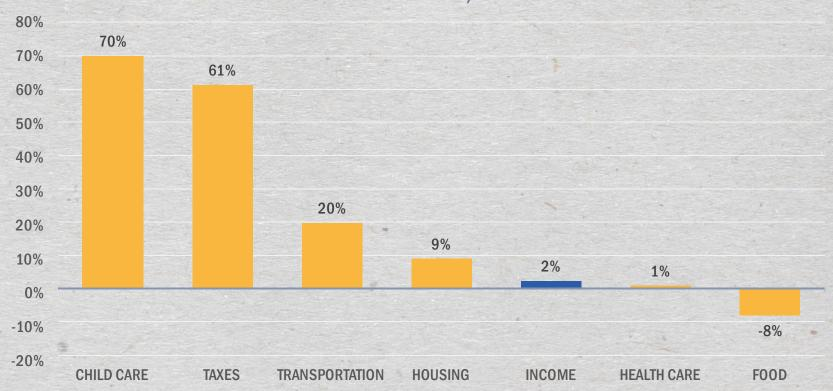


### HOUSEHOLD EXPENSES ON THE RISE



### **CHANGE IN REAL COST OF HOUSEHOLD EXPENSES**

ONE ADULT + INFANT + PRESCHOOLER MULTNOMAH COUNTY, 2008–2014



## 12 MEASURES OF SUCCESS



**JOB GROWTH** 



**EDUCATED YOUTH** 



REDUCED CO<sub>2</sub> EMISSIONS



**TRANSIT & ACTIVE TRANSPORT** 



**GROWING BUSINESS** 



**HEALTHY WATERSHEDS** 



**COMPLETE NEIGHBORHOODS** 



**HEALTHY PEOPLE** 



SAFER CITY



**RESIDENT SATISFACTION** 



**EQUITY AND INCLUSION** 



**PROSPEROUS HOUSEHOLDS**