

### Residential Infill Project Concept Report

Planning and Sustainability Commission

Briefing - October 25, 2016





#### What we will cover today

- Background
- Proposal by Topic:
  - Scale of Infill Buildings Q&A
  - Housing Choice Q&A
  - Narrow Lots Q&A
- Economic Analysis Q&A

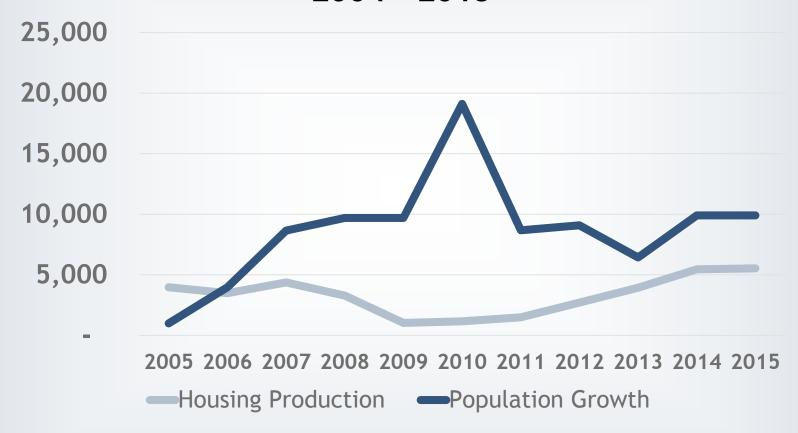




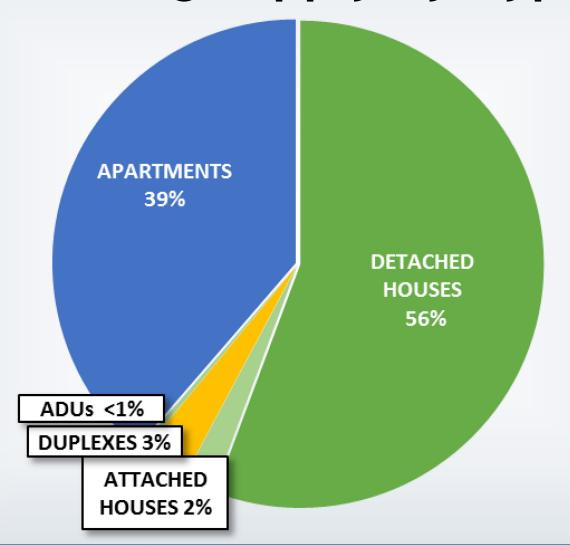
#### 2035 Comprehensive Plan



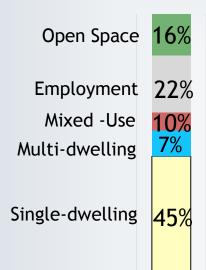
#### Housing Production and Population **Growth (NET)** 2004 - 2015



#### Housing Supply by Type



Land Supply by Zone



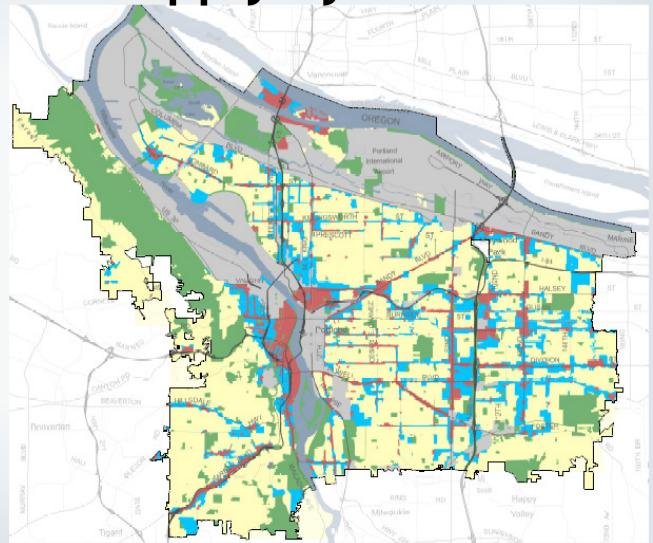
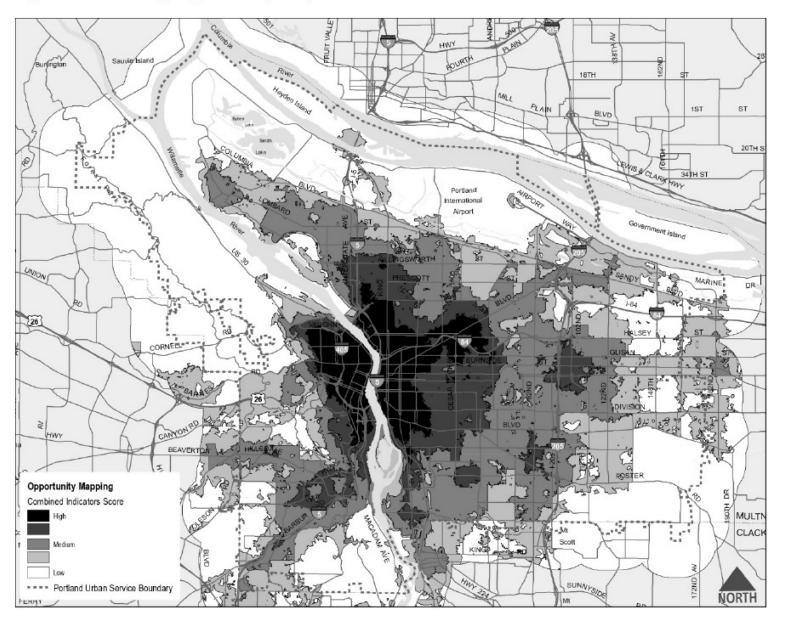


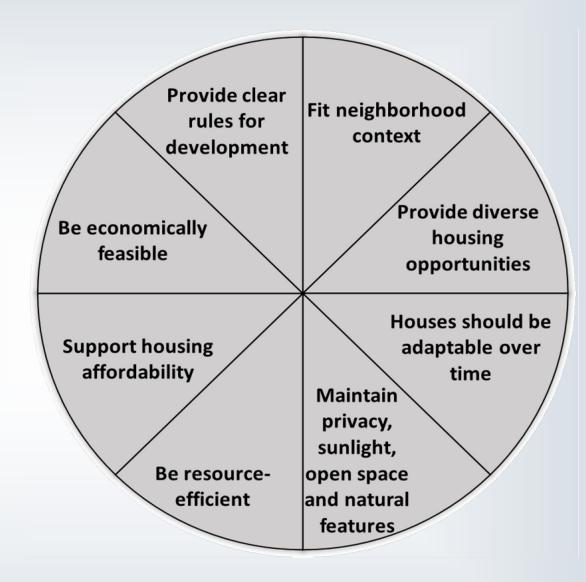


Figure 5-1. Housing Opportunity Map





"Adapt
Portland's
single-dwelling
zoning rules
to meet the
needs of current
and future
generations."



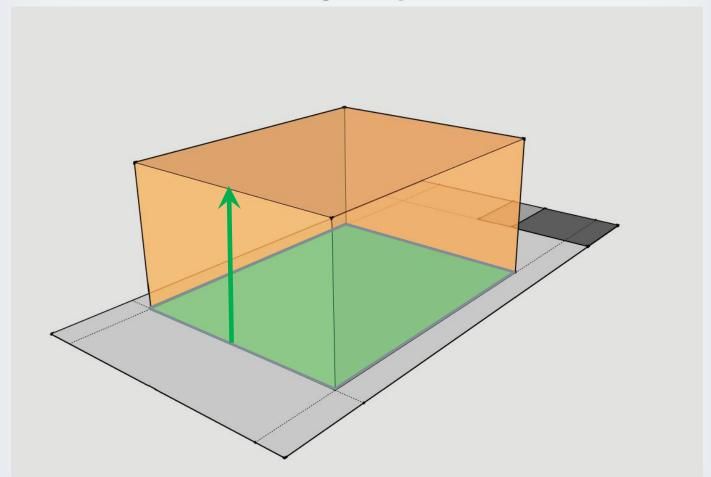
#### Public Engagement

- Stakeholder Advisory Committee
   August 2015 October 2016
- Online questionnaire
   December 2015 January 2016
- Open Houses & Questionnaire
   June 2016 August 2016
- Meetings, forums, and ongoing communication (e-update, facebook, etc.)

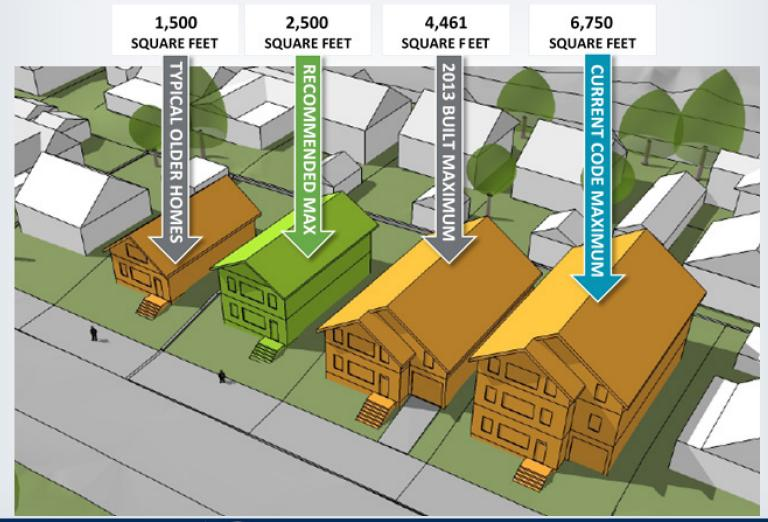
## TOPICS

- 1. Address the SCALE of houses
- 2. Increase the range of HOUSING CHOICE
- 3. Improve NARROW LOT development

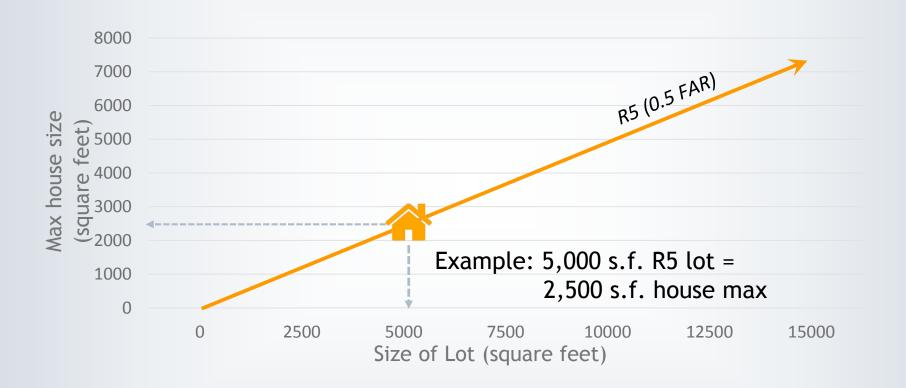
#### **SCALE** Size



#### SCALE Limit the size of houses

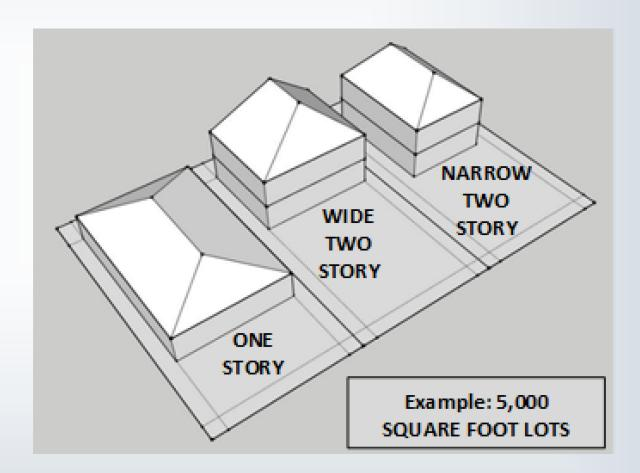


#### **SCALE** size varies on lot size and zone

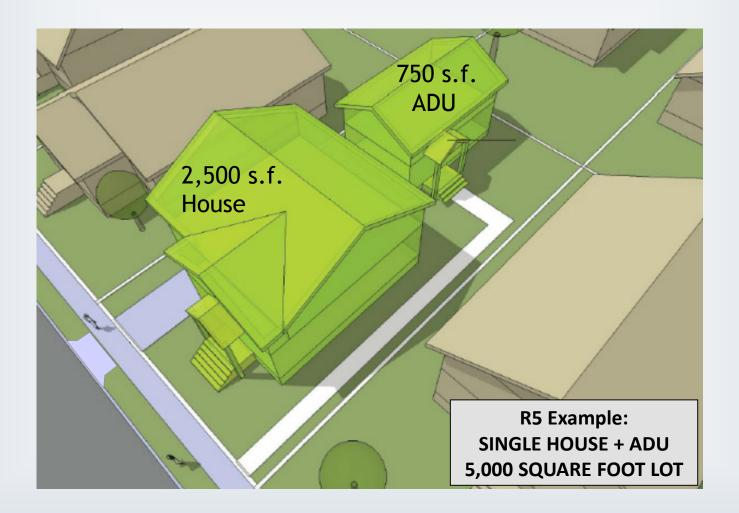


#### **SCALE**

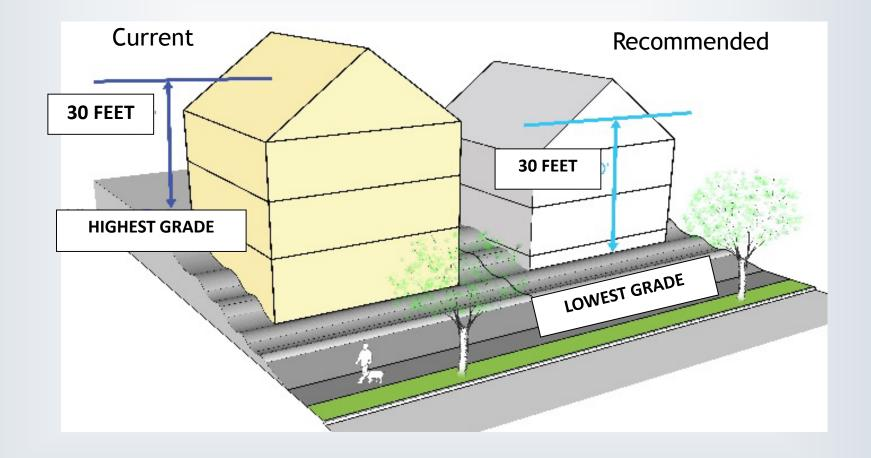
FAR offers flexibility



#### **SCALE**

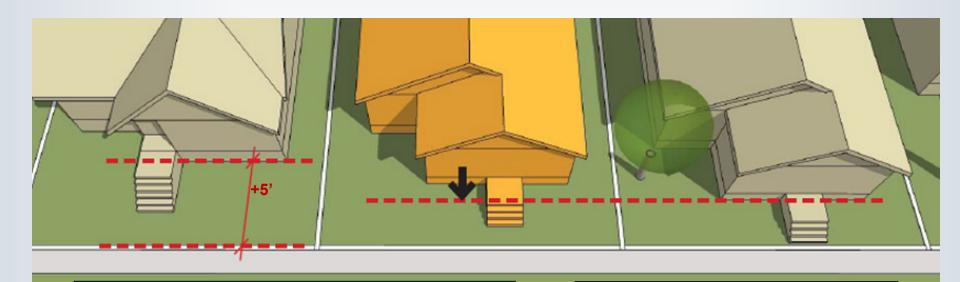


### SCALE Height





#### SCALE Setbacks



INCREASE SETBACK BY 5 FEET (e.g. FROM 10 TO 15 FEET IN R5 ZONE)

SETBACK CAN REDUCE TO MATCH ADJACENT HOUSE

## Q&A

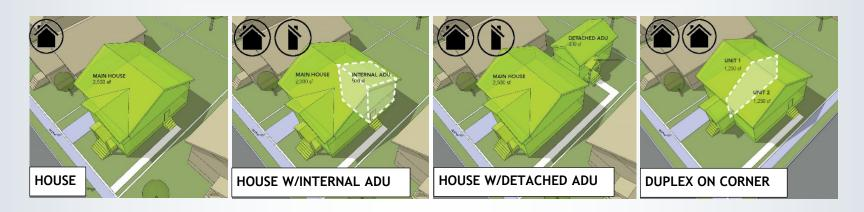
#### Scale of Houses Recommendations:

- 1. Limit the size of houses while maintaining flexibility
- 2. Lower the house roofline
- 3. Improve setbacks to better match adjacent houses

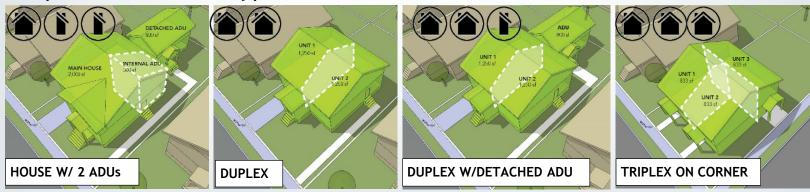
## **TOPICS**

- 1. Address the SCALE of houses
- 2. Increase the range of HOUSING CHOICE
- 3. Improve NARROW LOT development

# HOUSING CHOICE More types in select areas

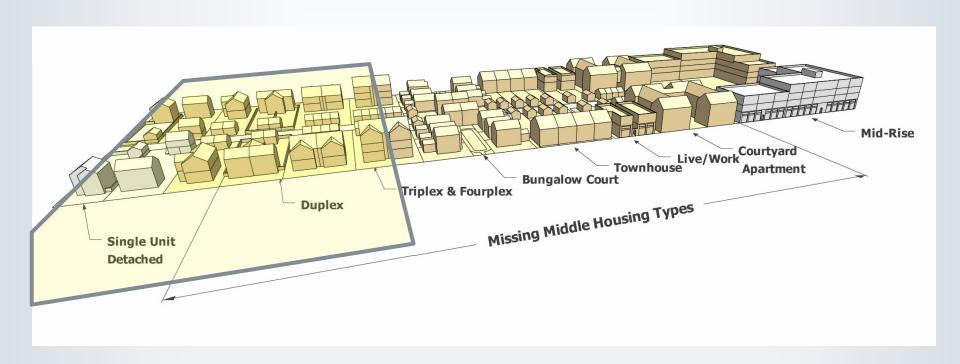


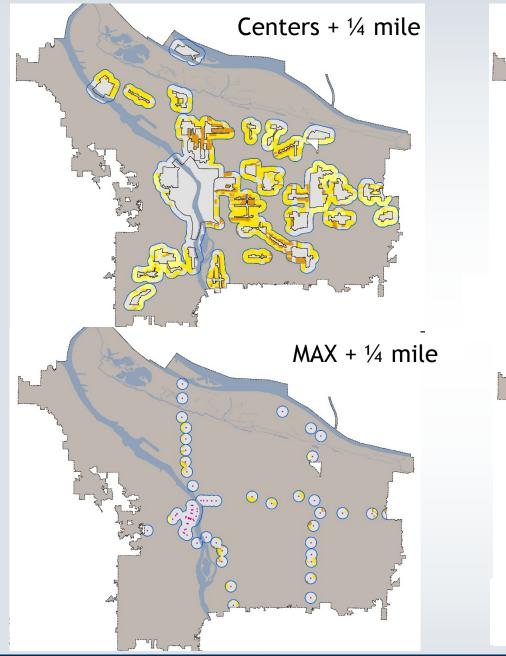
#### **Proposed Additional Types**

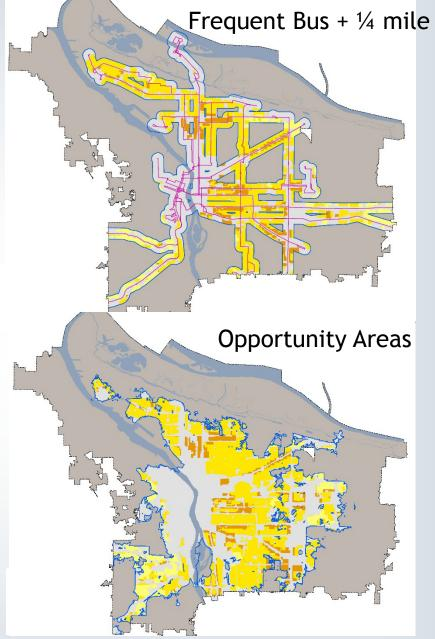




### HOUSING CHOICE Scale-appropriate range of types





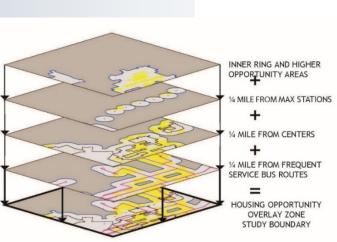


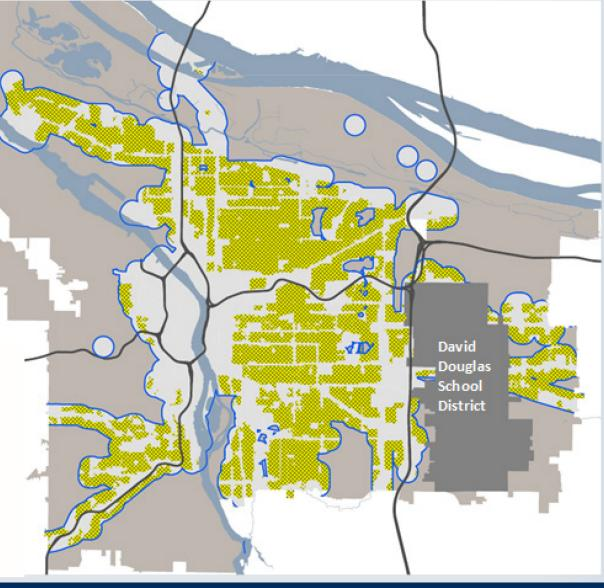




#### HOUSING CHOICE

Housing
Opportunity
Overlay Zone
(conceptual)







#### HOUSING CHOICE **Cottage Clusters**



### HOUSING CHOICE Flexibility for existing houses



## Q&A

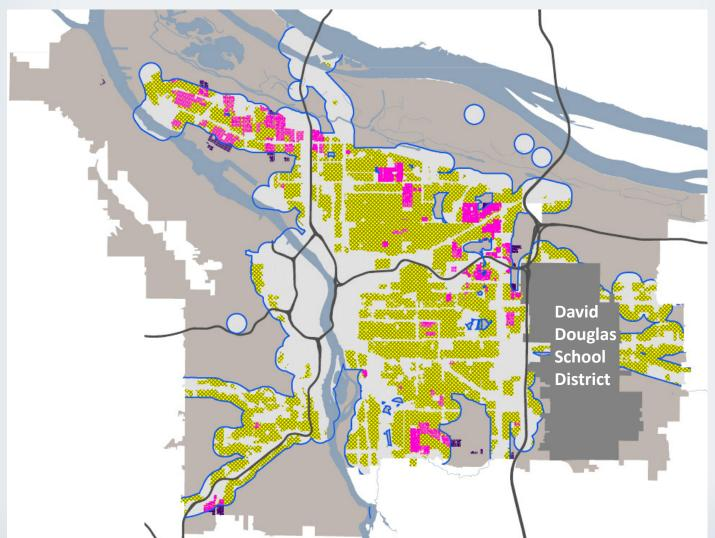
#### Housing Choice Recommendations:

- 4. Allow more housing types in select areas and limit their scale to the max size for a house
- 5. Establish a Housing Opportunity Overlay Zone in select areas
- 6. Increase flexibility for cottage cluster developments on large lots citywide
- 7. Provide flexibility for retaining existing houses

## **TOPICS**

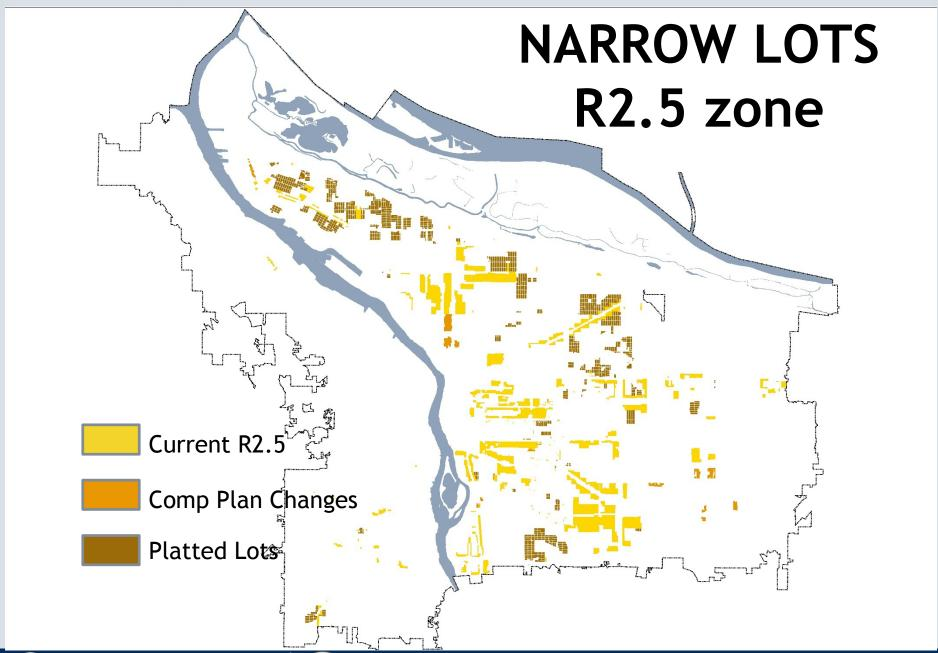
- 1. Address the SCALE of houses
- 2. Increase the range of HOUSING CHOICE
- 3. Improve NARROW LOT development

#### **NARROW LOTS**

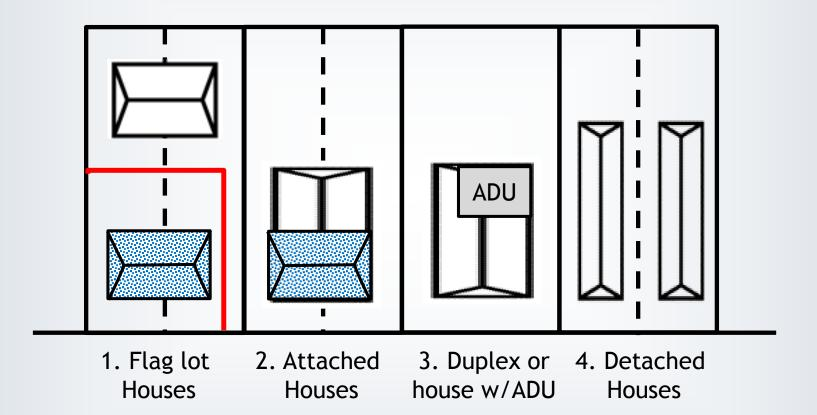


#### **NARROW LOTS**





#### NARROW LOTS R2.5 Zone






### **NARROW LOTS** Heights



# NARROW LOTS Garages and parking



### **NARROW LOTS Parking**







## A&Q

#### Narrow Lot Recommendations:

- 8. Rezone historically narrow lots to R2.5 in select areas
- 9. Citywide improvements to the R2.5 zone
- 10. Revise parking rules for houses on narrow lots

#### Pro Forma Example

Cost Type	Single Family	Duplex (one unit)
Unit Size	2,500 sf	1,250 sf
Development Cost per Square Foot	\$204	\$227
Total Development Cost	\$510,750	\$283,750
Site Acquisition	\$126,750	\$82,813
Developer Yield @ 15%	\$112,500	\$64,687
Sale Price Needed to Support Construction	\$750,000	\$431,250

#### Single Family New Construction



Average Size/Unit	2,500 Square Feet	1,250 Square Feet
Total Sale Price	\$750,000	\$431,250
Sale Price per SF	\$300/SF	\$345/SF

## Q&A

#### **Economic Analysis**

#### **Next Steps**

November 1 - City Council Briefing

November 9 and 16 - Public Hearings

2017 - Begin legislative process

### Residential Infill Project

Learn more:

www.portlandoregon.gov/bps/infill

**Connect:** 

residential.infill@portlandoregon.gov